Positive Communities The GOGI Way

The PowerUp GOGI Meeting Manual

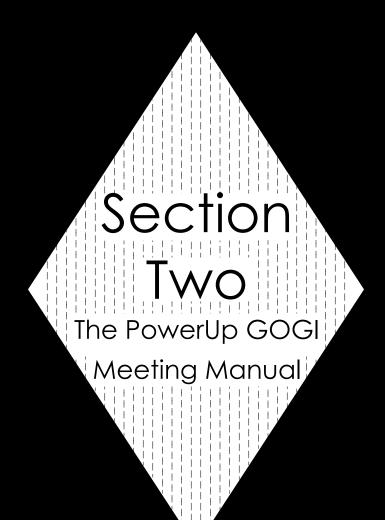
Table of Contents

This PDF represents one section of the entire *Positive Communities The GOGI Way: The PowerUp GOGI Meeting Manual.*

Section Two:

The PowerUp GOGI Meeting Manual

PowerUp GOGI Meeting Formats	56
Team Building Meeting	57
BOSS OF MY BRAIN Meeting	67
BELLY BREATHING Meeting	81
FIVE SECOND LIGHTSWITCH Meeting	95
POSITIVE THOUGHTS Meeting	109
POSITIVE WORDS Meeting	121
POSITIVE ACTIONS Meeting	133
CLAIM RESPONSIBILITY Meeting	145
LET GO Meeting	157
FOR-GIVE Meeting	169
WHAT IF Meeting	181
REALITY CHECK Meeting	193
ULTIMATE FREEDOM Meeting	205
Tool Review Meeting	217
Celebrate Success Meeting	223
A Note from the GOGI Founder	229
The PowerUp Solution	230



PowerUp GOGI Meeting Formats

PowerUp GOGI

Team Building Meeting

Start all new groups with this meeting

Repeat this meeting to start each cycle

Team Building Meeting

All new Circle Groups begin with this meeting. And, it is repeated at the start of every cycle.

The Team Building Meeting reviews meeting details and GOGI's history, purpose, and mission. While all Tool related meetings are held according to the GOGI Life Tool Calendar, the Team Building Meeting is always held after completion of a cycle (15 Meetings).

I. Call the PowerUp GOGI Team Building Meeting to order (Read Aloud)

"We call our PowerUp GOGI Team Building Meeting to order. Our PowerUp GOGI Meetings are community meetings reinforcing our use of the GOGI Life Tools. The GOGI Life Tools were created by, and for, Students of GOGI to share simple strategies for increasing success in life. PowerUp GOGI permits us to create positive community experiences through the sharing of the GOGI Life Tools. PowerUp GOGI Meetings are for anyone, regardless of their knowledge, or use, of the GOGI Life Tools."

2. Why do we have a Calendar? (Read Aloud)

"All PowerUp GOGI Meetings and GOGI studies are coordinated with the GOGI Life Tool Calendar,

so no one will ever feel alone in their study of the GOGI Life Tools."

3. The PowerUp GOGI Purpose (Read Aloud)

"The objective of PowerUp GOGI Meetings is to reinforce the use of the GOGI Life Tools and support positive community experiences. We accomplish our objective through the study of the GOGI Life Tools shared in Circle Groups according to the GOGI Life Tool Calendar."

4. Meeting Circles (Read Aloud)

"All PowerUp GOGI Meetings are conducted in Circle Groups of 5-12 participants. If we are not in circles of 5-12 yet, now is the time for us to form PowerUp GOGI Circle Groups. Where possible, remove desks, tables, and other obstacles in the way of tightly formed circles of 5-12 participants for the meeting."

5. Group Name (Group to decide by vote)

Circle Group members decide on the name of their group for this meeting cycle. The name can be repeated each cycle, but is voted on or confirmed at this time.

Team Building Meeting

6. Participate in PowerUp GOGI Check-In (Volunteer to Read Aloud)

"Each member of our circle is invited to briefly state their name, state one positive thing that happened during the week, and mention their favorite GOGI Life Tool. Or, each member may state why they have joined the group for this specific meeting."

7. Group Guidelines (Volunteer to Read Aloud)

"We now review, revise, or determine our group guidelines. For example, 'no cross-talking' and 'confidentiality' are common group guidelines."

In your group documentation write down:

- Your Group Name.
- Three to five group guidelines.
- Group member names.

(Note: If there are more than 12 members, break into two different Circle Groups.)

8. Common Questions (*Volunteer to Read Aloud*) As a group, read and briefly discuss information found on the following pages.

OPTIONAL GROUP READING

Frequent PowerUp GOGI Questions

Volunteers to read the following paragraphs.

What is the purpose of PowerUp GOGI?

The primary purpose of PowerUp GOGI is to provide the GOGI Life Tools to anyone and everyone who may have an interest.

What is GOGI anyway?

Getting Out by Going In (GOGI) is a non-profit organization dedicated to empowering individuals to increase their positive decisions by using the easy to understand GOGI Life Tools. GOGI means getting out of our own prison by going within and becoming our own solution.

Is PowerUp GOGI the same as GOGI?

PowerUp GOGI is a meeting format and a way to study the GOGI Life Tools.

How does PowerUp GOGI help me learn GOGI?

PowerUp GOGI Meetings reinforce the GOGI Life Tools in a community of like-minded participants.

Who started GOGI?

GOGI was created in 2002 when Coach Taylor began volunteering at a United States Federal Prison in San Pedro, California. The men and women and incarcerated youth who contributed to GOGI from 2002 until 2009, developed all aspects of the GOGI Life Tools now available in this PowerUp GOGI Meeting format.

When and where are meetings held?

PowerUp GOGI Meetings are facilitated by anyone and may be held anywhere, at any time. Meetings are often dependent upon the availability or permissions of the facility or hosting organization. PowerUp GOGI is a meeting appropriate for school children, church groups, civic organizations and the general public.

Does PowerUp GOGI cost anything?

PowerUp GOGI is a free, open-source meeting to promote the understanding and use of the GOGI Life Tools. No organization may solicit outside funding for themselves in order to provide PowerUp GOGI at a cost to participants or to any population. No participant should be charged or taxed to participate. If costs are inevitable, such as meeting space, it is the participants' opportunity to find donated space and volunteerism. PowerUp GOGI is a volunteer-run, community meeting to support GOGI Life Tool learning.

Who benefits from attending PowerUp GOGI?

People who attend PowerUp GOGI and who study the GOGI Life Tools come from all walks of life, all careers, all levels of education, all cultures, all religions, all races, all sizes, all shapes and all colors. In most cases, they heard from a friend that using GOGI Life Tools helped create new possibilities in their life.

What does living "The GOGI Way" mean?

The idea of living your life "The GOGI Way" means nothing more than including simple decisionmaking Tools in your decision-making process. Being skilled at making positive decisions will help you become a solution.

Positive Communities The GOGI Way

Repeat, Repeat, Repeat

The key to lasting change and improvement in anything is practice and repetition. GOGI students call the repetition of using GOGI Life Tools "GOGI 4 Life." They find that the Tools become second nature after a while.

Taking PowerUp GOGI to the Streets

PowerUp GOGI gives participants the opportunity to take the GOGI Life Tools to the streets and share them with others.

Note:

While these frequently asked questions are helpful, they may not have answered all the questions you may have about GOGI. These basics are, however, enough to get you started.

9. Close your Meeting (*Read Aloud*)

"We have completed this Team Building Meeting. Now is the time for us to close this PowerUp GOGI Meeting. The next twelve meetings will be Tool related and will follow our GOGI Life Tool Calendar."

- **IO.** Check Out (Each group member completes one of the following sentences.)
 - I) This week I will...
 - 2) My favorite part of the meeting was...
 - 3) One word that best describes my thoughts or feelings right now is...

II. The GOGI Pledge of Service (Read Aloud)

As always, we close this meeting with our GOGI Pledge of Service, which invites us to become positive solutions for others. All Students of GOGI are encouraged to memorize our Pledge of Service. Please repeat after me:

Team Building Meeting

GOGI Pledge of Service

May our commitment (repeat)
To the study of GOGI (repeat)
Grant us the joy (repeat)
Of giving and receiving (repeat)
So that our inner freedom (repeat)
May be of maximum service (repeat)
To those we love (repeat)
And infinite others (repeat)

I2. Tidy Up Time (Read Aloud)

"We thank you for participating in this week's PowerUp GOGI Meeting. Our next meeting will be held (day/time/place) and the Tool to be discussed according to the GOGI Calendar will be the Tool (refer to calendar). If holding a meeting in a shared room, please let us leave this room clean and tidy for the next group."

PowerUp GOGI

BOSS OF MY BRAIN Meeting

Dates of Study BOSS OF MY BRAIN

The 1st

week of: January

April

July

October

When to study BOSS OF MY BRAIN

January

Week | BOSS OF MY BRAIN

Week 2 BELLY BREATHING

Week 3 FIVE SECOND LIGHTSWITCH

Week 4 POSITIVETHOUGHTS

February

Week I POSITIVE WORDS

Week 2 POSITIVE ACTIONS

Week 3 CLAIM RESPONSIBILITY

Week 4 LET GO

March

Week I FOR-GIVE

Week 2 WHAT IF

Week 3 REALITY CHECK

Week 4 ULTIMATE FREEDOM

April

Week | BOSS OF MY BRAIN

Week 2 BELLY BREATHING

Week 3 FIVE SECOND LIGHTSWITCH

Week 4 POSITIVETHOUGHTS

May

Week 1 POSITIVE WORDS
Week 2 POSITIVE ACTIONS

Week 3 CLAIM RESPONSIBILITY

Week 4 LET GO

lune

Week I FOR-GIVE

Week 2 WHAT IF

Week 3 REALITY CHECK

Week 4 ULTIMATE FREEDOM

July

Week | BOSS OF MY BRAIN

Week 2 BELLY BREATHING

Week 3 FIVE SECOND

Week 4 POSITIVE THOUGHTS

August

Week I POSITIVEWORDS

Week 2 POSITIVE ACTIONS

Week 3 CLAIM RESPONSIBILITY

Week 4 LET GO

September

Week I FOR-GIVE

Week 2 WHAT IF

Week 3 REALITY CHECK

Week 4 ULTIMATE FREEDOM

October

Week | BOSS OF MY BRAIN

Week 2 BELLY BREATHING

Week 3 FIVE SECOND LIGHTSWITCH

Week 4 POSITIVETHOUGHTS

November

Week I POSITIVEWORDS

Week 2 POSITIVE ACTIONS

Week 3 CLAIM RESPONSIBILITY

Week 4 LET GO

December

Week I FOR-GIVE

Week 2 WHAT IF

Week 3 REALITY CHECK

Week 4 ULTIMATE FREEDOM

BOSS OF MY BRAIN Meeting

Hold this Meeting on the following weeks: 1st week of January, April, July, & October

Administrative Duties and Details

If there are announcements, administrative details, voting, or distribution of materials, these tasks are to be conducted before your meeting begins.

I. Circle Groups (Read Aloud)

"PowerUp GOGI and all GOGI studies are defined by our GOGI Life Tool Calendar and our Circle Groups. If we have not already done so, at this time let's break from the larger group meeting into our Circle Groups of 5-12 participants."

2. Start Your Meeting (Read Aloud)

"The GOGI Life Tools are studied worldwide according to the GOGI Life Tool Calendar. We unite with others according to this schedule, so no one will feel they are alone in their effort to make positive decisions. We believe in everyone's ability to benefit from this positive community of individuals united in the GOGI Life Tool Calendar. Therefore, we call this PowerUp GOGI BOSS OF MY BRAIN Meeting to order, and we join in the Tool being studied by Students of GOGI everywhere."

3. Review of The Tools (Read Aloud)

BOSS OF MY BRAIN
BELLY BREATHING
FIVE SECOND LIGHTSWITCH
POSITIVE THOUGHTS
POSITIVE WORDS
POSITIVE ACTIONS
CLAIM RESPONSIBILITY
LET GO
FOR-GIVE
WHAT IF
REALITY CHECK
ULTIMATE FREEDOM

4. The PowerUp GOGI Purpose (Read Aloud)

"The objective of PowerUp GOGI Meetings is to reinforce the use of the GOGI Life Tools and support positive community experiences. We accomplish our objective through the study of the GOGI Life Tools shared in Circle Groups according to the GOGI Life Tool Calendar."

5. Group Check-In

Each group member is given the opportunity to "check-in" and share one positive thing that happened during the week.

BOSS OF MY BRAIN Meeting

6. BOSS OF MY BRAIN Tool Reading

(Volunteer/s to Share)

A volunteer may share all or part of the following Tool information.

GOGI Life Tool Basics BOSS OF MY BRAIN

The dates of study for BOSS OF MY BRAIN: Ist week of January, April, July, and October.

BOSS OF MY BRAIN Objective

BOSS OF MY BRAIN was created to help you realize the control you have over your thoughts. When you use BOSS OF MY BRAIN you may realize you are the boss of your own thinking, and as a result, the creator of your own life experience.

BOSS OF MY BRAIN Statement of Ownership

I am BOSS OF MY BRAIN and I claim control over each thought I create. Because I am BOSS OF MY BRAIN, I can change my thoughts at any time. No one has control over my thoughts because only I am BOSS OF MY BRAIN.

BOSS OF MY BRAIN Keywords

The Three Parts: There are three parts of your brain you can control, the <u>Smart Part</u>, <u>Emotional Part</u>,

and Old Habit Part. To use BOSS OF MY BRAIN, ask yourself, "Which part is in charge right now?"

BOSS OF MY BRAIN Basics

To use this Tool, consider the three fundamental parts of the brain over which you have control: the Smart Part, Emotional Part, and Old Habit Part.

The Smart Part

When you put your hand on your forehead you are touching that area of your brain responsible for making decisions and learning new information. We call it the **Smart Part** because this is the part of your brain that will help you be strong and make the most positive decisions.

The Emotional Part

When you touch each side of your head just above your ears, you are pointing to the center of your brain, what GOGI calls the **Emotional Part**. It is in the center of your brain where you create and store emotions. When you use this Tool you become more aware of this part of your brain and you can better decide if you want it in control, or not.

The Old Habit Part

When you put your hand just above your neck, on the back of your head, you are touching what GOGI calls the **Old Habit Part**. When you use BOSS OF MY BRAIN you can better assess if you want your old habits to be in control, or not.

7. Thought Provoking Question

The group facilitator asks one of the questions below. Group members volunteer to share their answer to the question.

Thought Provoking Questions

- **?** Think about the last time you used the Smart Part of your brain when making a decision. How were you able to use the Smart Part instead of resorting to old habits or an emotional reaction?
- When was the last time you let your Emotional Part take over? What other choice could you have made?
- **?** What are some of the beliefs you have stored in the Old Habit Part of your brain and why do they no longer serve you?
- **?** Do you believe there is value in teaching children this Tool? Explain.
- **?** What might have been different in your life had you been taught to use BOSS OF MY BRAIN as a Tool in your childhood?
- **?** How would you explain this Tool to a close friend? What would you say were the benefits?

8. BOSS OF MY BRAIN Activity

On the following pages are activity options.

Activity Options

Storytelling

In your group, assign each group member a specific part of the brain: Smart Part, Emotional Part, and Old Habit Part. A volunteer starts a story using the part of the brain they were assigned. This individual then passes the story off to another group member to continue the story. The purpose of this activity is to see how differently a story can unfold depending on what part of the brain you are using. Example: Joe signed up for school (Smart Part). Joe gets drunk with his buddies and misses the first day of class (Old Habit). Joe decides he never was good at school, anyway (Emotional Part).

The Real Boss Assessment

A situation is offered by a volunteer. Example: "Someone stole my favorite tennis shoes." The volunteer then places a hand on the Smart Part, Emotional Part, and Old Habit Part of their brain. Members state what might likely happen when

Activity Options Continued

reacting with this part of the brain. Several volunteers are asked to share a real situation and have the group create likely outcomes based on the part of the brain that is selected.

The Three Parts

One at a time, group members pick one part of the brain and complete the following directions.

Your Forehead-Touch your forehead. Right behind your forehead is the Smart Part of your brain. While touching the Smart Part, share an example of when you made a smart decision.

Your ears- Touch each side of your head, just above your ears. Between your two ears, in the middle of your head, is the Emotional Part of your brain. Share an example of a time when you made an emotional decision and when you let the Emotional Part of your brain be the boss.

Back of your head- Place the palm of your hand on the back of your head. That is the Old Habit Part where Old Habit Thinking happens. Share an example of a time when Old Habit Thinking was used in your decision making.

<u>Review</u> - After everyone has completed this activity, each member can take turns touching their forehead and stating one thing they will do this week that uses the Smart Part of their brain.

Activity Options Continued

Identify the Part (Ideal for In-Person Meetings)

On pieces of paper, write down a person's name and a scenario. Example: Tasha quits her job because she didn't get the promotion. She has no savings and doesn't know how she is going to pay rent next month.

Fold each piece of paper and place them in the middle of the Circle Group. Pick one of the pieces of paper out the pile and have a volunteer state if the individual in the scenario used the Smart Part, Emotional Part, or Old Habit Part in their reaction. Group members discuss.

Example I: Letty returned home to find her brother had used her car and had backed it into the garage door. She rushes into his room, picks up his new cellphone and tosses it against the wall, breaking it into pieces. Which part of the brain did she likely use in this situation?

Example 2: Armand was laid off from his job today because someone said he stole. He didn't steal anything. He had done a lot of things in his life that he regrets, but he is not, was not, and never would be a thief. After being escorted off the job site, he writes the owner of the company a kind email sharing his thoughts and promising that he did not steal from anyone. Which part of the brain did he likely use in this situation?

BOSS OF MY BRAIN Meeting

9. Applying BOSS OF MY BRAIN

(Group Member Discussion)

Members of the group are invited to share personal experiences related to this week's Tool. Challenges in applying the Tool are also discussed. Open dialogue includes all group members the opportunity to share for equal amounts of time.

IO. Weekly Statement of Intention

Each member of the group is encouraged to complete this sentence: "It is my intention this week to_____."

II. The GOGI Pledge of Service (Read Aloud)

"All Students of GOGI unite with our GOGI Pledge of Service. This pledge defines our purpose and is repeated at the end of every PowerUp GOGI Meeting. Remaining in your Circle Groups, each group will rotate leading the pledge for the larger group if there are multiple Circle Groups in the same room. As we close this PowerUp GOGI Meeting, we unite as a community with our pledge to be of service. Please repeat after me:

BOSS OF MY BRAIN Meeting

GOGI Pledge of Service

May our commitment (repeat)
To the study of GOGI (repeat)
Grant us the joy (repeat)
Of giving and receiving (repeat)
So that our inner freedom (repeat)
May be of maximum service (repeat)
To those we love (repeat)
And infinite others (repeat)

I2. Tidy Up Time (Read Aloud)

"We thank you for participating in this week's PowerUp GOGI Meeting. Our next meeting will be held (day/time/place) and the Tool to be discussed according to the GOGI Calendar will be the Tool (refer to calendar). If holding a meeting in a shared room, please let us leave this room clean and tidy for the next group."

PowerUp GOGI

BELLY BREATHING Meeting

Dates of Study BELLY BREATHING

The 2nd
week of January
April
July &
October

When to study BELLY BREATHING

January

Week I BOSS OF MY BRAIN

Week 2 BELLY BREATHING

Week 3 FIVE SECOND LIGHTSWITCH

Week 4 POSITIVE THOUGHTS

February

Week I POSITIVE WORDS

Week 2 POSITIVE ACTIONS

Week 3 CLAIM RESPONSIBILITY

Week 4 LET GO

March

Week I FOR-GIVE

Week 2 WHAT IF

Week 3 REALITY CHECK

Week 4 ULTIMATE FREEDOM

April

Week I BOSS OF MY BRAIN

Week 2 BELLY BREATHING

Week 3 FIVE SECOND LIGHTSWITCH

Week 4 POSITIVETHOUGHTS

May

Week 1 POSITIVE WORDS
Week 2 POSITIVE ACTIONS

Week 3 CLAIM RESPONSIBILITY

Week 4 LET GO

lune

Week I FOR-GIVE

Week 2 WHAT IF

Week 3 REALITY CHECK

Week 4 ULTIMATE FREEDOM

July

Week I BOSS OF MY BRAIN

Week 2 BELLY BREATHING

Week 3 FIVE SECOND LIGHTSWITCH

Week 4 POSITIVETHOUGHTS

August

Week I POSITIVEWORDS

Week 2 POSITIVE ACTIONS

Week 3 CLAIM RESPONSIBILITY

Week 4 LET GO

September

Week I FOR-GIVE

Week 2 WHAT IF

Week 3 REALITY CHECK

Week 4 ULTIMATE FREEDOM

October

Week I BOSS OF MY BRAIN

Week 2 BELLY BREATHING

Week 3 FIVE SECOND LIGHTSWITCH

Week 4 POSITIVETHOUGHTS

November

Week 1 POSITIVE WORDS

Week 2 POSITIVE ACTIONS

Week 3 CLAIM RESPONSIBILITY

Week 4 LET GO

December

Week I FOR-GIVE

Week 2 WHAT IF

Week 3 REALITY CHECK

Week 4 ULTIMATE FREEDOM

BELLY BREATHING Meeting

Hold this Meeting on the following weeks: 2nd week of January, April, July, & October

Administrative Duties and Details

If there are announcements, administrative details, voting, or distribution of materials, these tasks are to be conducted before your meeting begins.

I. Group Circles (Read Aloud)

"PowerUp GOGI and all GOGI studies are defined by our GOGI Life Tool Calendar and our Circle Groups. If we have not already done so, at this time let's break from the larger group meeting into our Circle Groups of 5-12 participants."

2. Start Your Meeting (Read Aloud)

"The GOGI Life Tools are studied worldwide according to the GOGI Life Tool Calendar. We unite with others according to this schedule, so no one will feel they are alone in their effort to make positive decisions. We believe in everyone's ability to benefit from this positive community of individuals united in the GOGI Life Tool Calendar. Therefore, we call this PowerUp GOGI BELLY BREATHING Meeting to order, and we join in the Tool being studied by Students of GOGI everywhere."

3. Review of The Tools (Read Aloud)

BOSS OF MY BRAIN
BELLY BREATHING
FIVE SECOND LIGHTSWITCH
POSITIVE THOUGHTS
POSITIVE WORDS
POSITIVE ACTIONS
CLAIM RESPONSIBILITY
LET GO
FOR-GIVE
WHAT IF
REALITY CHECK
ULTIMATE FREEDOM

4. The PowerUp GOGI Purpose (Read Aloud)

"The objective of PowerUp GOGI Meetings is to reinforce the use of the GOGI Life Tools and support positive community experiences. We accomplish our objective through the study of the GOGI Life Tools shared in Circle Groups according to the GOGI Life Tool Calendar."

5. Group Check-In

Each group member is given the opportunity to "check-in" and share one positive thing that happened during the week.

BELLY BREATHING Meeting

6. BELLY BREATHING Tool Reading

A volunteer may share all or part of the following Tool information.

GOGI Life Tool Basics BELLY BREATHING

The dates of study for BELLY BREATHING: 2nd week of January, April, July, and October.

BELLY BREATHING Objective

BELLY BREATHING was added as a GOGI Life Tool to help you direct your body's reactions and responses to people, places, and things. When you use BELLY BREATHING you maintain control and your actions and reactions become more intentional. BELLY BREATHING gives you the ability to create the best possible response to any situation.

BELLY BREATHING Statement of Ownership

BELLY BREATHING gives me the power to direct my actions and reactions. With BELLY BREATHING, I experience the power that comes with calm control of my responses to life's events.

BELLY BREATHING Keywords

One hand on my belly. One hand on my chest. Which one is moving? My brain works better when my belly moves as I breathe.

BELLY BREATHING Basics

Breathing helps oxygen move through your body. When your oxygen flow is optimal, your brain function is optimal as well. When you build the skill of breathing with intention, you will naturally make more positive decisions because more oxygen is getting to your brain. To use the BELLY BREATHING Tool, monitor your breathing and let your brain do the rest of the work.

One Hand on Your Belly - Sometimes something as simple as placing your hand on your belly reminds you to breathe deeply. When you use this Tool often, you will train your mind to automatically breathe in a way that supports your best decisions. One Hand on Your Chest - Oftentimes, when we are upset or angry, our breathing gets very shallow, and most of the air we take in is restricted and centralized to our chest area. Putting one hand on your chest allows you to easily identify if you are chest breathing.

Which One is Moving? - When you slow down enough to identify the pattern of your breathing, you are instantly in charge of creating the best outcome in any situation.

BELLY BREATHING Meeting

7. Thought Provoking Question

The group facilitator asks one of the questions below. Group members volunteer to share their answer to the question.

Thought Provoking Questions

- **?** Do you remember anyone telling you to take a deep breath in your youth? Do you think this sort of advice would be helpful?
- **?** What could have been the value of learning BELLY BREATHING in your youth? Do you think things might have been different for you as an adult if you had learned this Tool?
- **?** What do you think about the fact that the human body operates more effectively with good breathing habits? What has been your experience with optimal breathing?
- ? In thinking about your life, what benefit is there to mastery of this Tool called BELLY BREATHING? What might be improved in your life?
- ? Can you remember examples of individuals who seemed to keep their cool no matter what? Thinking back, did you notice their breathing? Discuss.

8. BELLY BREATHING Activity

On the following pages are activity options.

Activity Options

Time Your Breathing

The group facilitator counts to four for each breath, reading the below.

Inhale, fill your belly for 4, 3, 2, 1.

Hold for 4, 3, 2, 1.

Exhale for 4, 3, 2, 1.

Hold for 4, 3, 2, 1.

This sequence is repeated four times.

Group members discuss how they felt. Did members get dizzy? Discuss the experience of controlled breathing.

The Belly Test

One at a time, each group member places one hand on their belly and one hand on their chest, sharing one time when it was difficult to use BELLY BREATHING and one time when it was natural to breathe optimally.

Activity Options Continued

Chest Breathing Situations

Several situations are written down on pieces of paper. Taking turns, a volunteer selects one of the pieces of paper and reads it aloud. Group members decide if this is a situation where they would be naturally using the Tool BELLY BREATHING and, if not, how they might remind themselves to do so. The group discusses the situations, citing examples from their own life when BELLY BREATHING might have helped in similar situations.

Persons, Places, Things

Each group member states a person, a place, or a thing that supported their natural breathing with their belly. As an example, "my son" or "a phone call with my mom" or "sleep". The group members share when they experienced this specific type of person, place, or thing, and if they were able to breathe naturally.

The BELLY BREATHING Award

Each group member answers this question:

When was the last time you consciously used the
Tool BELLY BREATHING even if you did not
know it was a Tool?

After each group member has shared their BELLY BREATHING use, the group members comment on each other's use of the Tool. Group members can even vote on the Best BELLY BREATHING award.

Activity Options Continued

Baby Breathing

Have group members sit comfortably in a chair, or lay down for this three-minute activity. The facilitator reads the paragraph below aloud.

"Close your eyes, imagine you are an infant. You are a safe infant and you are protected. You are loved and you are happy. As you lay or sit where you are, let your body begin to breathe as it might if you are truly safe, protected, loved, and happy. Imagine this innocent and tender experience also letting your entire body breathe in its most optimal manner. In and out. Your breath begins to fill your belly and your entire body begins to expand and contract with every breath. Let's remain in this place of safety and protection for two minutes of silence as you enjoy this full and optimal breathing, letting your body breathe as it was intended to breathe."

After two minutes of silence, individuals are asked to open their eyes. If laying down, they are asked to stand with hands to their sides. The same paragraph is read once again, with the individuals asked to recreate the same feeling while they are standing.

Group members discuss what it felt like to breathe like a safe and secure baby.

BELLY BREATHING Meeting

9. Applying BELLY BREATHING

(Group Member Discussion)

Members of the group are invited to share personal experiences related to this week's Tool. Challenges in applying the Tool are also discussed. Open dialogue includes all group members the opportunity to share for equal amounts of time.

IO. Weekly Statement of Intention

Each member of the group is encouraged to complete this sentence: "It is my intention this week to ."

II. The GOGI Pledge of Service (Read Aloud)

"All Students of GOGI unite with our GOGI Pledge of Service. This pledge defines our purpose and is repeated at the end of every PowerUp GOGI Meeting. Remaining in your Circle Groups, each group will rotate leading the pledge for the larger group if there are multiple Circle Groups in the same room. As we close this PowerUp GOGI Meeting, we unite as a community with our pledge to be of service. Please repeat after me:

BELLY BREATHING Meeting

GOGI Pledge of Service

May our commitment (repeat)
To the study of GOGI (repeat)
Grant us the joy (repeat)
Of giving and receiving (repeat)
So that our inner freedom (repeat)
May be of maximum service (repeat)
To those we love (repeat)
And infinite others (repeat)"

I2. Tidy Up Time (Read Aloud)

"We thank you for participating in this week's PowerUp GOGI Meeting. Our next meeting will be held (day/time/place) and the Tool to be discussed according to the GOGI Calendar will be the Tool (refer to calendar). If holding a meeting in a shared room, please let us leave this room clean and tidy for the next group."

PowerUp GOGI

FIVE SECOND LIGHTSWITCH Meeting

Dates of Study FIVE SECOND LIGHTSWITCH

The 3rd

week of: January

April

July

October

When to study FIVE SECOND LIGHTSWITCH

January

Week I BOSS OF MY BRAIN

Week 2 BELLY BREATHING

Week 3 FIVE SECOND LIGHTSWITCH

Week 4 POSITIVE THOUGHTS

February

Week I POSITIVE WORDS

Week 2 POSITIVE ACTIONS

Week 3 CLAIM RESPONSIBILITY

Week 4 LET GO

March

Week I FOR-GIVE

Week 2 WHAT IF

Week 3 REALITY CHECK

Week 4 ULTIMATE FREEDOM

April

Week I BOSS OF MY BRAIN

Week 2 BELLY BREATHING

Week 3 FIVE SECOND LIGHTSWITCH

Week 4 POSITIVETHOUGHTS

May

Week 1 POSITIVE WORDS
Week 2 POSITIVE ACTIONS

Week 3 CLAIM RESPONSIBILIT

Week 4 LET GO

lune

Week I FOR-GIVE

Week 2 WHAT IF

Week 3 REALITY CHECK

Week 4 ULTIMATE FREEDOM

July

Week I BOSS OF MY BRAIN

Week 2 BELLY BREATHING

Week 3 FIVE SECOND LIGHTSWITCH

Week 4 POSITIVETHOUGHTS

August

Week I POSITIVE WORDS

Week 2 POSITIVE ACTIONS

Week 3 CLAIM RESPONSIBILITY

Week 4 LET GO

September

Week I FOR-GIVE

Week 2 WHAT IF

Week 3 REALITY CHECK

Week 4 ULTIMATE FREEDOM

October

Week I BOSS OF MY BRAIN

Week 2 BELLY BREATHING

Week 3 FIVE SECOND LIGHTSWITCH

Week 4 POSITIVE THOUGHTS

November

Week 1 POSITIVE WORDS

Week 2 POSITIVE ACTIONS

Week 3 CLAIM RESPONSIBILITY

Week 4 LET GO

December

Week I FOR-GIVE

Week 2 WHAT IF

Week 3 REALITY CHECK

Week 4 ULTIMATE FREEDOM

Hold this Meeting on the following weeks: 3rd week of January, April, July, & October

Administrative Duties and Details

If there are announcements, administrative details, voting, or distribution of materials, these tasks are to be conducted before your meeting begins.

I. Group Circles (Read Aloud)

"PowerUp GOGI and all GOGI studies are defined by our GOGI Life Tool Calendar and our Circle Groups. If we have not already done so, at this time let's break from the larger group meeting into our Circle Groups of 5-12 participants."

2. Start Your Meeting (Read Aloud)

"The GOGI Life Tools are studied worldwide according to the GOGI Life Tool Calendar. We unite with others according to this schedule, so no one will feel they are alone in their effort to make positive decisions. We believe in everyone's ability to benefit from this positive community of individuals united in the GOGI Life Tool Calendar. Therefore, we call this PowerUp GOGI FIVE SECOND LIGHTSWITCH Meeting to order, and we join in the Tool being studied by Students of GOGI everywhere."

3. Review of The Tools (Read Aloud)

BOSS OF MY BRAIN
BELLY BREATHING
FIVE SECOND LIGHTSWITCH
POSITIVE THOUGHTS
POSITIVE WORDS
POSITIVE ACTIONS
CLAIM RESPONSIBILITY
LET GO
FOR-GIVE
WHAT IF
REALITY CHECK
ULTIMATE FREEDOM

4. The PowerUp GOGI Purpose (Read Aloud)

"The objective of PowerUp GOGI Meetings is to reinforce the use of the GOGI Life Tools and support positive community experiences. We accomplish our objective through the study of the GOGI Life Tools shared in Circle Groups according to the GOGI Life Tool Calendar."

5. Group Check-In

Each group member is given the opportunity to "check-in" and share one positive thing that happened during the week.

6. FIVE SECOND LIGHTSWITCH Tool Reading

A volunteer may share all or part of the following Tool information.

GOGI Life Tool Basics FIVE SECOND LIGHTSWITCH

Dates of study for FIVE SECOND LIGHTSWITCH: 3rd week of January, April, July, & October

FIVE SECOND LIGHTSWITCH Objective

FIVE SECOND LIGHTSWITCH was added to the GOGI Life Toolbox to help you when your decisions seem to be automatic and beyond your control. Using FIVE SECOND LIGHTSWITCH, you regain control of thoughts, words, and actions. You can Flip The Switch and change the outcome of situations with this Tool.

FIVE SECOND LIGHTSWITCH Statement of Ownership

I can Flip My Switch and instantly change any negative thought to a positive action with my FIVE SECOND LIGHTSWITCH. There is no negative thought more powerful than my positive action when I use FIVE SECOND LIGHTSWITCH.

FIVE SECOND LIGHTSWITCH Keywords

I may have an Old Thought, but I now have a New

Action. Within 5 seconds, I Flip My Switch and get to my New Action.

FIVE SECOND LIGHTSWITCH Basics

You can easily gain control of your actions, reactions, thoughts, and words with FIVE SECOND LIGHTSWITCH. When situations seem to be the boss of you, it's easy to Flip Your Switch with FIVE SECOND LIGHTSWITCH.

Old Thought? To use this Tool, identify things that set you off, upset you, cause you to relapse, or push your buttons. By identifying your Old Thoughts, you will be prepared to Flip Your Switch when they enter your mind.

New Action? Now that you have identified specific Old Thoughts, identify some productive New Actions. (For example, BELLY BREATHING is a positive action; Stepping away from a situation is a positive action.) Pick a few options for your New Actions.

<u>Flip My Switch</u>- When an Old Thought creeps into your situation you notice the Old Thought. Then, within five seconds, use your FIVE SECOND LIGHTSWITCH to get to your New Action.

My Five - Here is another popular way to use FIVE SECOND LIGHTSWITCH: Pick out five solid reasons you want to remain on a positive track. When an Old Thought tries to take over, look at your fingers and name the five good reasons to get to your New Action.

7. Thought Provoking Question

The group facilitator asks one of the questions below. Group members volunteer to share their answer to the question.

Thought Provoking Questions

- Are there times when you are so caught up in the heat of the moment that thinking clearly seems impossible? Share what it feels like when this happens.
- **?** Some people say, at times, or, in heated moments, that things get moving so fast they barely remember what happened. Do you think FIVE SECOND LIGHTSWITCH might be helpful for these individuals?
- **?** How important do you think it is to have your New Actions clearly defined?
- **?** What could it mean to you if you could simply "Flip the Switch" when faced with adversity?
- **?** Do you think it is important that children learn how to "Flip The Switch" and use the Tool FIVE SECOND LIGHTSWITCH?
- ? How would you explain this Tool to friends?

8. FIVE SECOND LIGHTSWITCH Activity

On the following pages are activity options.

Activity Options

New Actions

Each group member shares as they discuss the below steps out loud.

- I. Share an Old Thought with the group.
- 2. Share with the group five new and positive actions that you can take anytime this thought enters your brain.
- Share your preferred New Action with the group.

<u>Live Action (Ideal for In-Person Groups)</u>

- I. The group is divided into pairs, or triads. Each group is given 10-15 minutes to create a skit or scenario where the Tool FIVE SECOND LIGHTSWITCH is used to create a more positive outcome.
- Then, each group shares their skit to the other Circle Groups.

Activity Options Continued

My Five

The facilitator leads everyone through this activity, instructing group members through the 5 steps below.

- I. Trouble in My Hand Hold out your hand.
 Imagine a poor choice or Old Thought sitting in your hand.
- 2. My Five Now, think of five reasons why you are choosing a new POSITIVE ACTION instead of acting on the Old Thought. Name each reason out loud or to yourself. You can count them on your fingers, or write them down.
- 3. Squash the Trouble Now, make a fist and imagine squashing that Old Thought and poor choice with your five reasons to make a positive choice.
- 4. My Positive What POSITIVE ACTION can you do right now instead of that Old Thought?
- 5. New Action- Do or think about your positive and new action.

Group members share their experiences.

Activity Options Continued

To Switch or Not To Switch

A volunteer shares a recent situation where two very different outcomes were possible, based on reactions. The volunteer picks someone to state what might have occurred if FIVE SECOND LIGHTSWITCH was used, and what might have happened if FIVE SECOND LIGHTSWITCH was not used. That person now shares a situation and picks the next participant to respond. This process is repeated until all group members have an opportunity to share a situation and its possible outcomes.

Looking Glass Game

Each member picks one possible future situation where they might be tempted to let an Old Thought run wild. After clearly stating this possible situation, they share with the group their Old Thought, their New Action, and how they would use their FIVE SECOND LIGHTSWITCH.

9. Applying FIVE SECOND LIGHTSWITCH

(Group Member Discussion)

Members of the group are invited to share personal experiences related to this week's Tool. Challenges in applying the Tool are also discussed. Open dialogue includes all group members the opportunity to share for equal amounts of time.

IO. Weekly Statement of Intention

Each member of the group is encouraged to complete this sentence: "It is my intention this week to_____."

II. The GOGI Pledge of Service (Read Aloud)

"All Students of GOGI unite with our GOGI Pledge of Service. This pledge defines our purpose and is repeated at the end of every PowerUp GOGI Meeting. Remaining in your Circle Groups, each group will rotate leading the pledge for the larger group if there are multiple Circle Groups in the same room. As we close this PowerUp GOGI Meeting, we unite as a community with our pledge to be of service. Please repeat after me:

GOGI Pledge of Service

May our commitment (repeat)
To the study of GOGI (repeat)
Grant us the joy (repeat)
Of giving and receiving (repeat)
So that our inner freedom (repeat)
May be of maximum service (repeat)
To those we love (repeat)
And infinite others (repeat)

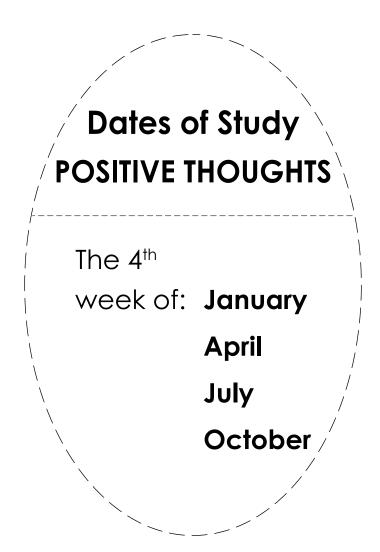
I2. Tidy Up Time (Read Aloud)

"We thank you for participating in this week's PowerUp GOGI Meeting. Our next meeting will be held (day/time/place) and the Tool to be discussed according to the GOGI Calendar will be the Tool (refer to calendar). If holding a meeting in a shared room, please let us leave this room clean and tidy for the next group."

Positive Communities The GOGI Way

PowerUp GOGI

POSITIVE THOUGHTS Meeting



When to study POSITIVE THOUGHTS

January

Week I BOSS OF MY BRAIN

Week 2 BELLY BREATHING

Week 3 FIVE SECOND LIGHTSWITCH

Week 4 POSITIVE THOUGHTS

February

Week I POSITIVE WORDS

Week 2 POSITIVE ACTIONS

Week 3 CLAIM RESPONSIBILITY

Week 4 LET GO

March

Week I FOR-GIVE

Week 2 WHAT IF

Week 3 REALITY CHECK

Week 4 ULTIMATE FREEDOM

April

Week I BOSS OF MY BRAIN

Week 2 BELLY BREATHING

Week 3 FIVE SECOND LIGHTSWITCH

Week 4 POSITIVE THOUGHTS

May

Week I POSITIVE WORDS

Week 2 POSITIVE ACTIONS

Week 3 CLAIM RESPONSIBILITY

Week 4 LET GO

lune

Week I FOR-GIVE

Week 2 WHAT IF

Week 3 REALITY CHECK

Week 4 ULTIMATE FREEDOM

July

Week I BOSS OF MY BRAIN

Week 2 BELLY BREATHING

Week 3 FIVE SECOND LIGHTSWITCH

Week 4 POSITIVE

August

Week I POSITIVE WORDS

Week 2 POSITIVE ACTIONS

Week 3 CLAIM RESPONSIBILITY

Week 4 LET GO

September

Week I FOR-GIVE

Week 2 WHAT IF

Week 3 REALITY CHECK

Week 4 ULTIMATE FREEDOM

October

Week I BOSS OF MY BRAIN

Week 2 BELLY BREATHING

Week 3 FIVE SECOND LIGHTSWITCH

Week 4 POSITIVE THOUGHTS

November

Week 1 POSITIVE WORDS

Week 2 POSITIVE ACTIONS

Week 3 CLAIM RESPONSIBILITY

Week 4 LET GO

December

Week I FOR-GIVE

Week 2 WHAT IF

Week 3 REALITY CHECK

Week 4 ULTIMATE FREEDOM

POSITIVE THOUGHTS Meeting

Hold this Meeting on the following weeks: 4th week of January, April, July, & October

Administrative Duties and Details

If there are announcements, administrative details, voting, or distribution of materials, these tasks are to be conducted before your meeting begins.

I. Group Circles (Read Aloud)

"PowerUp GOGI and all GOGI studies are defined by our GOGI Life Tool Calendar and our Circle Groups. If we have not already done so, at this time let's break from the larger group meeting into our Circle Groups of 5-12 participants."

2. Start Your Meeting (Read Aloud)

"The GOGI Life Tools are studied worldwide according to the GOGI Life Tool Calendar. We unite with others according to this schedule, so no one will feel they are alone in their effort to make positive decisions. We believe in everyone's ability to benefit from this positive community of individuals united in the GOGI Life Tool Calendar. Therefore, we call this PowerUp GOGI POSITIVE THOUGHTS Meeting to order, and we join in the Tool being studied by Students of GOGI everywhere."

3. Review of The Tools (Read Aloud)

BOSS OF MY BRAIN
BELLY BREATHING
FIVE SECOND LIGHTSWITCH
POSITIVE THOUGHTS
POSITIVE WORDS
POSITIVE ACTIONS
CLAIM RESPONSIBILITY
LET GO
FOR-GIVE
WHAT IF
REALITY CHECK
ULTIMATE FREEDOM

4. The PowerUp GOGI Purpose (Read Aloud)

"The objective of PowerUp GOGI Meetings is to reinforce the use of the GOGI Life Tools and support positive community experiences. We accomplish our objective through the study of the GOGI Life Tools shared in Circle Groups according to the GOGI Life Tool Calendar."

5. Group Check-In

Each group member is given the opportunity to "check-in" and share one positive thing that happened during the week.

POSITIVE THOUGHTS Meeting

6. POSITIVE THOUGHTS Tool Reading

A volunteer may share all or part of the following Tool information.

GOGI Life Tool Basics POSITIVE THOUGHTS

The dates of study for POSITIVE THOUGHTS: 4th Week of January, April, July, and October.

POSITIVE THOUGHTS Objective

POSITIVE THOUGHTS was added to the GOGI Life Toolbox to empower you to create mastery of your thinking process. When you use your POSITIVE THOUGHTS Tool, you are reinforcing within your brain the kind of life you want to create for yourself while simultaneously charting the course for your future.

POSITIVE THOUGHTS Statement of Ownership

My thoughts declare the direction of my life from this moment forward. Because I create POSITIVE THOUGHTS, I am able to create outcomes and alternatives I might have otherwise missed. POSITIVE THOUGHTS helps me choose my life experience from this day forward.

POSITIVE THOUGHTS Keywords

The Three P's – With every thought I ask The Three P's. Is it Powerful? Is it Productive? Is it Positive?

POSITIVE THOUGHTS Basics

This Tool is easy to practice at any time and in any place. POSITIVE THOUGHTS requires nothing more than filtering each thought through The Three P's. You can measure each and every thought as either moving you in the direction of your intended life experience or keeping you further away from your intended life experience. Using The Three P's may help you develop the skill of generating thoughts that aid in experiencing the life you desire.

<u>Is it Powerful?</u> – When you know how you want to feel in your life, it is easy to determine if your thought is powerfully generating this feeling or if it is keeping you from the feeling you want to create. If a feeling of freedom is the feeling you want, is revenge or arguing moving you powerfully in that direction? What thoughts powerfully bring feelings of freedom into the situation?

<u>Is it Productive?</u> - You can filter all thoughts through the scale of productivity. Is the thought you created productive in your effort to create your life? Does it productively get you closer to your goal?

<u>Is it Positive?</u> - You can always retrain your thinking process to find hidden positive angles. It is never too late, nor is it too difficult to apply POSITIVE THOUGHTS to any situation. When you weigh each and every thought on a scale of positivity, it will be easy to retrain your brain to focus on creating POSITIVE THOUGHTS.

POSITIVE THOUGHTS Meeting

7. Thought Provoking Question

The group facilitator asks one of the questions below. Group members volunteer to share their answer to the question.

Thought Provoking Questions

- ? In your opinion, do your thoughts lead to words and actions? How?
- **?** Explain the difference between having positive thoughts and using the GOGI Life Tool called POSITIVE THOUGHTS.
- **?** If you were to share the GOGI Life Tool POSITIVE THOUGHTS with family or friends, how would you describe the Tool to them?
- In your past, what choices might have been different if you used the GOGI Life Tool POSITIVE THOUGHTS each day? Why do you think your choices would have been different?

8. POSITIVE THOUGHTS Activity

On the following pages are activity options.

Activity Options

Making the Best of a Difficult Situation

Have one person state a situation that may be considered negative. Each group member states one positive thought about that situation. Sounds simple? It's not quite as simple as it seems. It may seem strange to try to find something positive about a negative situation, but POSITIVE THOUGHTS are your key to change.

Person, Place, or Thing

Each group member identifies a person, place, or thing that does not make them feel or think positively. Identifying an unpleasant situation or person, each group member shares some positive things about this specific person, place, or thing.

Example: Negative boss. Positives are, I have a job. I have a paycheck. I have health insurance.

Once all group members have shared, discuss the experience of doing this activity. Was this a difficult task? Discuss with the group.

Activity Options Continued

POSITIVE THOUGHTS Round Robin

Group members volunteer to share a recurring thought. This could be "life is hard", or "I will never get out", or some other ongoing negative or positive thought. The group members assess if it is a negative or positive thought by filtering it through The Three P's. Negative thoughts are given positive alternatives and positive thoughts are reviewed for their negative counterpart.

Share Your Positive

Think about your day today. Then, consider the THREE P's.

Is it Powerful?
Is it Productive?
Is it Positive?

The group members each share no fewer than five things that are Powerful, Productive and Positive thoughts about themselves and their future. Remember, only Powerful, Productive, and Positive thoughts are to be shared.

Example: I am here today. I enjoy this meeting. I feel good. I am learning more about my ability to create my life every day. I helped out the man next door earlier today when his car would not start.

9. Applying POSITIVE THOUGHTS

(Group Member Discussion)

Members of the group are invited to share personal experiences related to this week's Tool. Challenges in applying the Tool are also discussed. Open dialogue includes all group members the opportunity to share for equal amounts of time.

IO. Weekly Statement of Intention

Each member of the group is encouraged to complete this sentence: "It is my intention this week to______."

II. The GOGI Pledge of Service (Read Aloud)

"All Students of GOGI unite with our GOGI Pledge of Service. This pledge defines our purpose and is repeated at the end of every PowerUp GOGI Meeting. Remaining in your Circle Groups, each group will rotate leading the pledge for the larger group if there are multiple Circle Groups in the same room. As we close this PowerUp GOGI Meeting, we unite as a community with our pledge to be of service. Please repeat after me:

POSITIVE THOUGHTS Meeting

GOGI Pledge of Service

May our commitment (repeat)
To the study of GOGI (repeat)
Grant us the joy (repeat)
Of giving and receiving (repeat)
So that our inner freedom (repeat)
May be of maximum service (repeat)
To those we love (repeat)
And infinite others (repeat)

I2. Tidy Up Time (Read Aloud)

"We thank you for participating in this week's PowerUp GOGI Meeting. Our next meeting will be held (day/time/place) and the Tool to be discussed according to the GOGI Calendar will be the Tool (refer to calendar). If holding a meeting in a shared room, please let us leave this room clean and tidy for the next group."

PowerUp GOGI

POSITIVE WORDS Meeting

Dates of Study POSITIVE WORDS

The 1st

week of: February

May

August

November

When to study POSITIVE WORDS

January

Week I BOSS OF MY BRAIN

Week 2 BELLY BREATHING

Week 3 FIVE SECOND LIGHTSWITCH

Week 4 POSITIVE THOUGHTS

February

Week | POSITIVE WORDS

Week 2 POSITIVE ACTIONS

Week 3 CLAIM RESPONSIBILITY

Week 4 LET GO

March

Week I FOR-GIVE

Week 2 WHAT IF

Week 3 REALITY CHECK

Week 4 ULTIMATE FREEDOM

April

Week I BOSS OF MY BRAIN

Week 2 BELLY BREATHING

Week 3 FIVE SECOND LIGHTSWITCH

Week 4 POSITIVETHOUGHTS

May

Week | POSITIVE WORDS

Week 2 POSITIVE ACTIONS

Week 3 CLAIM RESPONSIBILITY

Week 4 LET GO

lune

Week I FOR-GIVE

Week 2 WHAT IF

Week 3 REALITY CHECK

Week 4 ULTIMATE FREEDOM

July

Week I BOSS OF MY BRAIN

Week 2 BELLY BREATHING

Week 3 FIVE SECOND

Week 4 POSITIVE THOUGHTS

August

Week | POSITIVE WORDS

Week 2 POSITIVE ACTIONS

Week 3 CLAIM RESPONSIBILITY

Week 4 LET GO

September

Week I FOR-GIVE

Week 2 WHAT IF

Week 3 REALITY CHECK

Week 4 ULTIMATE FREEDOM

October

Week I BOSS OF MY BRAIN

Week 2 BELLY BREATHING

Week 3 FIVE SECOND

Week 4 POSITIVE THOUGHTS

November

Week | POSITIVE WORDS

Week 2 POSITIVE ACTIONS

Week 3 CLAIM RESPONSIBILITY

Week 4 LET GO

December

Week I FOR-GIVE

Week 2 WHAT IF

Week 3 REALITY CHECK

Week 4 ULTIMATE FREEDOM

POSITIVE WORDS Meeting

Hold this Meeting on the following weeks: 1st week of February, May, August, & November

Administrative Duties and Details

If there are announcements, administrative details, voting, or distribution of materials, these tasks are to be conducted before your meeting begins.

I. Group Circles (Read Aloud)

"PowerUp GOGI and all GOGI studies are defined by our GOGI Life Tool Calendar and our Circle Groups. If we have not already done so, at this time let's break from the larger group meeting into our Circle Groups of 5-12 participants."

2. Start Your Meeting (Read Aloud)

"The GOGI Life Tools are studied worldwide according to the GOGI Life Tool Calendar. We unite with others according to this schedule, so no one will feel they are alone in their effort to make positive decisions. We believe in everyone's ability to benefit from this positive community of individuals united in the GOGI Life Tool Calendar. Therefore, we call this PowerUp GOGI POSITIVE WORDS Meeting to order, and we join in the Tool being studied by Students of GOGI everywhere."

3. Review of The Tools (Read Aloud)

BOSS OF MY BRAIN
BELLY BREATHING
FIVE SECOND LIGHTSWITCH
POSITIVE THOUGHTS
POSITIVE WORDS
POSITIVE ACTIONS
CLAIM RESPONSIBILITY
LET GO
FOR-GIVE
WHAT IF
REALITY CHECK
ULTIMATE FREEDOM

4. The PowerUp GOGI Purpose (Read Aloud)

"The objective of PowerUp GOGI Meetings is to reinforce the use of the GOGI Life Tools and support positive community experiences. We accomplish our objective through the study of the GOGI Life Tools shared in Circle Groups according to the GOGI Life Tool Calendar."

5. Group Check-In

Each group member is given the opportunity to "check-in" and share one positive thing that happened during the week.

POSITIVE WORDS Meeting

6. POSITIVE WORDS Tool Reading

A volunteer may share all or part of the following Tool information.

GOGI Life Tool Basics POSITIVE WORDS

The dates of study for POSITIVE WORDS: Ist week of February, May, August, and November.

POSITIVE WORDS Objective

POSITIVE WORDS permit you to declare who you are today and what you want for your life. When you use the Tool POSITIVE WORDS, you create space for positive opportunities in your life. The Tool POSITIVE WORDS helps restructure your brain's thought process and invites positive collaboration with others in creating improvements and providing solutions in all things.

POSITIVE WORDS Statement of Ownership

My words declare the direction of my life from this moment forward. Because I choose POSITIVE WORDS, I am able to create outcomes and alternatives I might have otherwise missed. From this day forward, POSITIVE WORDS help me collaborate with others who are positive.

POSITIVE WORDS Keywords

The Three P's – With every word I ask The Three P's. Is it Powerful? Is it Productive? Is it Positive?

POSITIVE WORDS Basics

The POSITIVE WORDS Tool may be an easy Tool for you to master, but you may find it challenging to understand. Many individuals choose their words stating they are "factual," "honest," and "realistic." While to some extent this might be true, the observation is not the totality of possibilities. A fact is not the totality of all facts. It is one fact. Truth for one person may not be the truth for another. Choosing to use POSITIVE WORDS, even in a negative situation, is a skill that requires practice.

You may find using POSITIVE WORDS enjoyable because it instantly gives you alternatives to negativity. When you choose a negative word, you define the situation as static. When you choose a positive word in a negative situation, you break down the static nature of the situation and crush its power over your experience. Consider your words as either moving you powerfully in the direction of or keeping you further from your intended life experience. The Three P's help you choose your words beyond the limits of negativity.

<u>Is it Powerful?</u> Before you say a word, ask yourself, "Is this word powerfully moving the situation in a positive direction?"

<u>Is it Productive?</u> As you choose your words, ask if that specific word is productive. Does that word provide a productive, positive option?

<u>Is it Positive?</u> As you choose your words, your focus on the positive options will greatly determine your ability to build momentum in a positive direction.

POSITIVE WORDS Meeting

7. Thought Provoking Question

The group facilitator asks one of the questions below. Group members volunteer to share their answer to the question.

Thought Provoking Questions

- **?** When was a time you heard a negative word said about or to you, and what impact did it have on you? Describe and share your experience.
- **?** When was a time you were told something positive about yourself and how did that impact you?
- **?** Are there times in your past when you were harsh with your words? And, if so, how can you handle a similar situation in the future?
- **?** What are the biggest obstacles to using the POSITIVE WORDS GOGI Life Tool? And, how might those obstacles be overcome?
- ? In your own life, what might improve when you use the GOGI Life Tool POSITIVE WORDS?
- **?** Explain the difference between choosing more positive words and using the GOGI Life Tool called POSITIVE WORDS.

8. POSITIVE WORDS Activity

On the following pages are activity options.

Activity Options

Building Community

POSITIVE WORDS have the ability to build people up. Negative words have the ability to tear people down. What POSITIVE WORDS can you offer your community to help build a better and more positive community?

Each group member contributes one positive sentence to be discussed by the group members. The group should discuss when it would be best to use this positive sentence.

The Negative Word Rebuttal

Group members write down negative words they have heard over the past week on small pieces of paper. One by one the words are read, with the person choosing that word also offering a positive alternative.

Activity Options Continued

I See You As

One by one, each group member stands up in the center of the Circle Group. Each group member says, "I see you as ______," choosing the most appropriate word to describe this individual. The word is followed by a brief explanation of why this word was chosen.

POSITIVE WORDS Round Robin

Group members volunteer to share their favorite positive words. The 10-20 words is shared as a list of words available to everyone in the group to use every day. Each member picks one word they agree they will use multiple times in the coming week.

<u>Fave 5</u>

Have one group member pick out one positive word.

Have another group member use that word in a sentence.

Each person in the group should have the opportunity to offer a word and create a sentence.

As a group, discuss how these words might help you be positive each day.

9. Applying POSITIVE WORDS

(Group Member Discussion)

Members of the group are invited to share personal experiences related to this week's Tool. Challenges in applying the Tool are also discussed. Open dialogue includes all group members the opportunity to share for equal amounts of time.

IO. Weekly Statement of Intention

Each member of the group is encouraged to complete this sentence: "It is my intention this week to______."

II. The GOGI Pledge of Service (Read Aloud)

"All Students of GOGI unite with our GOGI Pledge of Service. This pledge defines our purpose and is repeated at the end of every PowerUp GOGI Meeting. Remaining in your Circle Groups, each group will rotate leading the pledge for the larger group if there are multiple Circle Groups in the same room. As we close this PowerUp GOGI Meeting, we unite as a community with our pledge to be of service. Please repeat after me:

POSITIVE WORDS Meeting

GOGI Pledge of Service

May our commitment (repeat)
To the study of GOGI (repeat)
Grant us the joy (repeat)
Of giving and receiving (repeat)
So that our inner freedom (repeat)
May be of maximum service (repeat)
To those we love (repeat)
And infinite others (repeat)

I2. Tidy Up Time (Read Aloud)

"We thank you for participating in this week's PowerUp GOGI Meeting. Our next meeting will be held (day/time/place) and the Tool to be discussed according to the GOGI Calendar will be the Tool (refer to calendar). If holding a meeting in a shared room, please let us leave this room clean and tidy for the next group."

PowerUp GOGI

POSITIVE ACTIONS Meeting

/ Dates of Study POSITIVE ACTIONS

The 2nd

week of: February

May

August

November

When to study POSITIVE ACTIONS

January

Week I BOSS OF MY BRAIN

Week 2 BELLY BREATHING

Week 3 FIVE SECOND LIGHTSWITCH

Week 4 POSITIVE THOUGHTS

February

Week I POSITIVE WORDS

Week 2 POSITIVE ACTIONS

Week 3 CLAIM RESPONSIBILITY

Week 4 LET GO

March

Week I FOR-GIVE

Week 2 WHAT IF

Week 3 REALITY CHECK

Week 4 ULTIMATE FREEDOM

April

Week I BOSS OF MY BRAIN

Week 2 BELLY BREATHING

Week 3 FIVE SECOND LIGHTSWITCH

Week 4 POSITIVETHOUGHTS

May

Week I POSITIVEWORDS

Week 2 POSITIVE ACTIONS

Week 3 CLAIM RESPONSIBILITY

Week 4 LET GO

lune

Week I FOR-GIVE

Week 2 WHAT IF

Week 3 REALITY CHECK

Week 4 ULTIMATE FREEDOM

July

Week I BOSS OF MY BRAIN

Week 2 BELLY BREATHING

Week 3 FIVE SECOND

Week 4 POSITIVE THOUGHTS

August

Week I POSITIVEWORDS

Week 2 POSITIVE

Week 3 CLAIM RESPONSIBILITY

Week 4 LET GO

September

Week I FOR-GIVE

Week 2 WHAT IF

Week 3 REALITY CHECK

Week 4 ULTIMATE FREEDOM

October

Week I BOSS OF MY BRAIN

Week 2 BELLY BREATHING

Week 3 FIVE SECOND

Week 4 POSITIVE THOUGHTS

November

Week I POSITIVEWORDS

Week 2 POSITIVE ACTIONS

Week 3 CLAIM RESPONSIBILITY

Week 4 LET GO

December

Week I FOR-GIVE

Week 2 WHAT IF

Week 3 REALITY CHECK

Week 4 ULTIMATE FREEDOM

POSITIVE ACTIONS Meeting

Hold this Meeting on the following weeks: 2nd week of February, May, August, & November

Administrative Duties and Details

If there are announcements, administrative details, voting, or distribution of materials, these tasks are to be conducted before your meeting begins.

I. Group Circles (Read Aloud)

"PowerUp GOGI and all GOGI studies are defined by our GOGI Life Tool Calendar and our Circle Groups. If we have not already done so, at this time let's break from the larger group meeting into our Circle Groups of 5-12 participants."

2. Start Your Meeting (Read Aloud)

"The GOGI Life Tools are studied worldwide according to the GOGI Life Tool Calendar. We unite with others according to this schedule, so no one will feel they are alone in their effort to make positive decisions. We believe in everyone's ability to benefit from this positive community of individuals united in the GOGI Life Tool Calendar. Therefore, we call this PowerUp GOGI POSITIVE ACTIONS Meeting to order, and we join in the Tool being studied by Students of GOGI everywhere."

3. Review of The Tools (Read Aloud)

BOSS OF MY BRAIN
BELLY BREATHING
FIVE SECOND LIGHTSWITCH
POSITIVE THOUGHTS
POSITIVE WORDS
POSITIVE ACTIONS
CLAIM RESPONSIBILITY
LET GO
FOR-GIVE
WHAT IF
REALITY CHECK
ULTIMATE FREEDOM

4. The PowerUp GOGI Purpose (Read Aloud)

"The objective of PowerUp GOGI Meetings is to reinforce the use of the GOGI Life Tools and support positive community experiences. We accomplish our objective through the study of the GOGI Life Tools shared in Circle Groups according to the GOGI Life Tool Calendar."

5. Group Check-In

Each member may be given the opportunity to "check-in", sharing one positive thing that happened during the week.

POSITIVE ACTIONS Meeting

6. POSITIVE ACTIONS Tool Reading

A volunteer may share all or part of the following Tool information.

GOGI Life Tool Basics POSITIVE ACTIONS

The dates of study for POSITIVE ACTIONS: 2nd week of February, May, August, and November.

POSITIVE ACTIONS Objective

POSITIVE ACTIONS is your GOGI Life Tool to prove to yourself, and to others, that you have taken command of your choices. Through your practice of POSITIVE ACTIONS, you can develop the skill of focusing your energy on creating positive reactions and responses to all of life's circumstances. As POSITIVE ACTIONS become a habit, and a way in which you move through each day, you become increasingly confident in creating the life you desire.

POSITIVE ACTIONS Statement of Ownership

POSITIVE ACTIONS permits me to transform my life experience through my choices. Every situation and circumstance is improved when I use POSITIVE ACTIONS as my guide. I move beyond my past and confidently into the future of my own making with POSITIVE ACTIONS.

POSITIVE ACTIONS Keywords

The Three P's – With every action I ask The Three P's. Is it Powerful? Is it Productive? Is it Positive?

POSITIVE ACTIONS Basics

POSITIVE ACTIONS is often misinterpreted as requiring massive changes that are noticed by the world around you. Actually, POSITIVE ACTIONS is a Tool mastered through the small, and often unseen, decisions that are made each day. POSITIVE ACTIONS is more powerful when used with the small things; They begin to add up quickly and set the pattern for bigger actions in the future. While the bigger changes are sometimes needed or desired, it is in the smaller, daily decisions where this Tool is perfected. In other words, the bigger changes come more easily when POSITIVE ACTIONS has been practiced with the smaller, daily decisions.

<u>Is it Powerful?</u> Before choosing to take any action or reaction, use your Three P's. Is the action powerfully moving you in the direction of your desires? Or, would this action get you further from your goal?

<u>Is it Productive?</u> As you consider your action, consider if it is productive. Does your goal become clearer or closer with this action?

<u>Is it Positive?</u> Regardless of how negative your situation may seem, is the action you are about to choose one that is considered positive?

POSITIVE ACTIONS Meeting

7. Thought Provoking Question

The group facilitator asks one of the questions below. Group members volunteer to share their answer to the question.

Thought Provoking Questions

- **?** In your opinion, how strong is the link between your actions and your thoughts?
- Po you think that the GOGI Life Tool POSITIVE ACTIONS can be useful in developing and maintaining solid relationships with friends and family? Explain.
- **?** What part of using this GOGI Life Tool might be the most difficult for you to master? Why?
- **?** If you were to teach this GOGI Life Tool to a child, how would you explain it?
- ? In your own life, what can be improved when you apply the Tool POSITIVE ACTIONS to your daily decisions?
- **?** Explain the difference between choosing positive actions and using the GOGI Life Tool called POSITIVE ACTIONS.

8. POSITIVE ACTIONS Activity

On the following pages are activity options.

Activity Options

Take Action

To effectively use the Tool POSITIVE ACTIONS it is best if you have 2-3 pre-planned POSITIVE ACTIONS ready. Each group member shares their 2-3 pre-planned POSITIVE ACTIONS and when they are most likely to use them.

I Saw You

Taking turns, one volunteer singles out a group member and mentions a time when they witnessed that person making the choice for a positive action. Then, that individual picks the next person to do the same. This process is repeated until all group members have been acknowledged for one or more positive choices.

Activity Options Continued

Daily Actions

Each of us takes POSITIVE ACTIONS daily, whether small or large. Taking turns, each member shares a POSITIVE ACTION they have taken recently with the group. Explain how this action is POWERFUL, or PRODUCTIVE, or POSITIVE. When finished, they pass the opportunity to the next group member.

Choosing Positive

As a group, create a list of POSITIVE ACTIONS. A group member volunteers to write down the POSITIVE ACTIONS listed. Once everyone has contributed to the POSITIVE ACTIONS list, each group member picks two of the POSITIVE ACTIONS that they will do in the upcoming week.

9. Applying POSITIVE ACTIONS

(Group Member Discussion)

Members of the group are invited to share personal experiences related to this week's Tool. Challenges in applying the Tool are also discussed. Open dialogue includes all group members the opportunity to share for equal amounts of time.

IO. Weekly Statement of Intention

Each member of the group is encouraged to complete this sentence: "It is my intention this week to_____."

II. The GOGI Pledge of Service (Read Aloud)

"All Students of GOGI unite with our GOGI Pledge of Service. This pledge defines our purpose and is repeated at the end of every PowerUp GOGI Meeting. Remaining in your Circle Groups, each group will rotate leading the pledge for the larger group. As we close this PowerUp GOGI Meeting, we unite as a community with our pledge to be of service. Please repeat after me:

POSITIVE ACTIONS Meeting

GOGI Pledge of Service

May our commitment (repeat)
To the study of GOGI (repeat)
Grant us the joy (repeat)
Of giving and receiving (repeat)
So that our inner freedom (repeat)
May be of maximum service (repeat)
To those we love (repeat)
And infinite others (repeat)"

I2. Tidy Up Time (Read Aloud)

"We thank you for participating in this week's PowerUp GOGI Meeting. Our next meeting will be held (day/time/place) and the Tool to be discussed according to the GOGI Calendar will be the Tool (refer to calendar). If holding a meeting in a shared room, please let us leave this room clean and tidy for the next group."

PowerUp GOGI

CLAIM RESPONSIBILITY Meeting



The 3rd

week of: February

May

August

November

When to study CLAIM RESPONSIBILITY

January

Week I BOSS OF MY BRAIN

Week 2 BELLY BREATHING

Week 3 FIVE SECOND LIGHTSWITCH

Week 4 POSITIVE THOUGHTS

February

Week 1 POSITIVE WORDS
Week 2 POSITIVE ACTIONS

Week 3 CLAIM RESPONSIBILITY

Week 4 LET GO

March

Week I FOR-GIVE

Week 2 WHAT IF

Week 3 REALITY CHECK

Week 4 ULTIMATE FREEDOM

April

Week I BOSS OF MY BRAIN

Week 2 BELLY BREATHING
Week 3 FIVE SECOND

LIGHTSWITCH

Week 4 POSITIVETHOUGHTS

May

Week 1 POSITIVE WORDS
Week 2 POSITIVE ACTIONS

Week 3 CLAIM RESPONSIBILITY

Week 4 LET GO

lune

Week I FOR-GIVE

Week 2 WHAT IF

Week 3 REALITY CHECK

Week 4 ULTIMATE FREEDOM

July

Week I BOSS OF MY BRAIN

Week 2 BELLY BREATHING

Week 3 FIVE SECOND

Week 4 POSITIVETHOUGHTS

August

Week I POSITIVEWORDS

Week 2 POSITIVE ACTIONS

Week 3 CLAIM RESPONSIBILITY

Week 4 LET GO

September

Week I FOR-GIVE

Week 2 WHAT IF

Week 3 REALITY CHECK

Week 4 ULTIMATE FREEDOM

October

Week I BOSS OF MY BRAIN

Week 2 BELLY BREATHING

Week 3 FIVE SECOND

Week 4 POSITIVETHOUGHTS

November

Week 1 POSITIVE WORDS
Week 2 POSITIVE ACTIONS

Week 3 CLAIM RESPONSIBILITY

Week 4 LET GO

December

Week I FOR-GIVE

Week 2 WHAT IF

Week 3 REALITY CHECK

Week 4 ULTIMATE FREEDOM

CLAIM RESPONSIBILITY Meeting

Hold this Meeting on the following weeks: 3rd week of February, May, August, & November

Administrative Duties and Details

If there are announcements, administrative details, voting, or distribution of materials, these tasks are to be conducted before your meeting begins.

I. Group Circles (Read Aloud)

"PowerUp GOGI and all GOGI studies are defined by our GOGI Life Tool Calendar and our Circle Groups. If we have not already done so, at this time let's break from the larger group meeting into our Circle Groups of 5-12 participants."

2. Start Your Meeting (Read Aloud)

"The GOGI Life Tools are studied worldwide according to the GOGI Life Tool Calendar. We unite with others according to this schedule, so no one will feel they are alone in their effort to make positive decisions. We believe in everyone's ability to benefit from this positive community of individuals united in the GOGI Life Tool Calendar. Therefore, we call this PowerUp GOGI CLAIM RESPONSIBILITY Meeting to order, and we join in the Tool being studied by Students of GOGI everywhere."

3. Review of The Tools (Read Aloud)

BOSS OF MY BRAIN
BELLY BREATHING
FIVE SECOND LIGHTSWITCH
POSITIVE THOUGHTS
POSITIVE WORDS
POSITIVE ACTIONS
CLAIM RESPONSIBILITY
LET GO
FOR-GIVE
WHAT IF
REALITY CHECK
ULTIMATE FREEDOM

4. The PowerUp GOGI Purpose (Read Aloud)

"The objective of PowerUp GOGI Meetings is to reinforce the use of the GOGI Life Tools and support positive community experiences. We accomplish our objective through the study of the GOGI Life Tools shared in Circle Groups according to the GOGI Life Tool Calendar."

5. Group Check-In

Each group member is given the opportunity to "check-in" and share one positive thing that happened during the week.

CLAIM RESPONSIBILITY Meeting

6. CLAIM RESPONSIBILITY Tool Reading

A volunteer may share all or part of the following Tool information.

GOGI Life Tool Basics CLAIM RESPONSIBILITY

The dates of study for CLAIM RESPONSIBILITY: 3rd week of February, May, August, and November

CLAIM RESPONSIBILITY Objective

As a Tool, CLAIM RESPONSIBILITY provides a sense of ownership you can use to make the best decisions available today. Use CLAIM RESPONSIBILITY for decisions today to become aware that actions and reactions to life's inevitable challenges are yours to choose.

CLAIM RESPONSIBILITY Statement of Ownership

Today, I use my Tool CLAIM RESPONSIBILITY to inform each action and reaction to life's challenges. When I use CLAIM RESPONSIBILITY, I am able to move beyond my past choices and design my responses with greater wisdom and clarity. I ask myself, "Am I proud of this choice?"

CLAIM RESPONSIBILITY Keywords

Am I Proud Of This Choice? My actions and reactions today are not tethered to the past unless I do the tethering.

CLAIM RESPONSIBILITY Basics

CLAIM RESPONSIBILITY empowers you with choices that support your goals. While it is important to claim responsibility and learn from past actions, with CLAIM RESPONSIBILITY as a Tool, you focus exclusively on today's decisions.

When you focus on your decisions today without being burdened with past mistakes you may find more powerful decisions are possible. There is a time and place for you to claim responsibility for the past, and there is a time and place for you to learn how to make better decisions for the future. Focus on culminating better decisions for your future.

CLAIM RESPONSIBILITY for today

Using this GOGI Life Tool today permits you to ask the question, "Am I proud of the choice I am about to make?" This Tool is utilized best when used for a specific choice, on a specific day, in a specific situation. In this way, you are not dragging past choices into the situation.

CLAIM RESPONSIBILITY for the past

Using CLAIM RESPONSIBILITY to reconcile decisions of the past permits you to consider options that might have been available to you that you did not consider.

CLAIM RESPONSIBILITY Meeting

7. Thought Provoking Question

The group facilitator asks one of the questions below. Group members volunteer to share their answer to the question.

Thought Provoking Questions

- Why do you believe it is difficult for some people to see that claiming responsibility and the GOGI Life Tool CLAIM RESPONSIBILITY are different?
- 2 Do you think that having the GOGI Life Tool CLAIM RESPONSIBILITY at an earlier date could have changed some past outcomes for you? How or why?
- **?** What part of this GOGI Life Tool might be the most difficult to remember in the heat of the moment? How might you overcome the impulses that cause you to forget?
- How are claiming responsibility for your past and using the Tool CLAIM RESPONSIBILITY different?
- **?** How would you teach someone how to use the GOGI Life Tool CLAIM RESPONSIBILITY?

8. CLAIM RESPONSIBILITY Activity

On the following pages are activity options.

Activity Options

I Acknowledge You (Ideal for In-Person Groups)

In your group, have each member share something that they notice someone else has claimed responsibility for. One at a time, one group member looks another group member in the eye and says, "I, (MY NAME), acknowledge that you have claimed responsibility for ..." This group member then chooses a new group member to do the same. Repeat until everyone has acknowledged someone else and has been acknowledged by someone else.

Same Words/Different Meaning

To differentiate claiming responsibility for the past and using the Tool CLAIM RESPONSIBILITY, a volunteer will state a time when they needed to claim responsibility for a past action and also state a time in the recent past when they used the Tool CLAIM RESPONSIBILITY. The group members discuss if this is the process of claiming responsibility or the use of the GOGI Life Tool CLAIM RESPONSIBILITY.

Activity Options Continued

Revisit the Past

One at a time, group members share one action or reaction where they permitted a situation to head in a less than desirable direction and did not CLAIM RESPONSIBILITY. Group members offer alternatives that might have been more consistent with using the Tool CLAIM RESPONSIBILITY.

Actions and Reactions

Each group member states a recent event where they claimed responsibility for their actions and reactions. Time permitting, each member explains how they claimed responsibility and if that altered their experience as a result.

Am I Proud of this Choice?

Each group member states one thing they are very proud to have done or achieved. Group members acknowledge their effort and success in words of support.

Day-to-Day Drama

A volunteer offers a common scenario with familiar conflict. Group members discuss ways the CLAIM RESPONSIBILITY GOGI Life Tool could be used to reduce conflict. Another volunteer offers a different scenario and the process is repeated.

CLAIM RESPONSIBILITY Meeting

9. Applying CLAIM RESPONSIBILITY

(Group Member Discussion)

Members of the group are invited to share personal experiences related to this week's Tool. Challenges in applying the Tool are also discussed. Open dialogue includes all group members the opportunity to share for equal amounts of time.

IO. Weekly Statement of Intention

Each member of the group is encouraged to complete this sentence: "It is my intention this week to______."

II. The GOGI Pledge of Service (Read Aloud)

"All Students of GOGI unite with our GOGI Pledge of Service. This pledge defines our purpose and is repeated at the end of every PowerUp GOGI Meeting. Remaining in your Circle Groups, each group will rotate leading the pledge for the larger group if there are multiple Circle Groups in the same room. As we close this PowerUp GOGI Meeting, we unite as a community with our pledge to be of service. Please repeat after me:

CLAIM RESPONSIBILITY Meeting

GOGI Pledge of Service

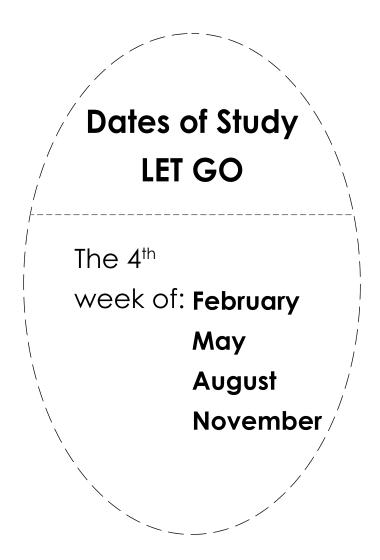
May our commitment (repeat)
To the study of GOGI (repeat)
Grant us the joy (repeat)
Of giving and receiving (repeat)
So that our inner freedom (repeat)
May be of maximum service (repeat)
To those we love (repeat)
And infinite others (repeat)"

I2. Tidy Up Time (Read Aloud)

"We thank you for participating in this week's PowerUp GOGI Meeting. Our next meeting will be held (day/time/place) and the Tool to be discussed according to the GOGI Calendar will be the Tool (refer to calendar). If holding a meeting in a shared room, please let us leave this room clean and tidy for the next group."

PowerUp GOGI

LET GO Meeting



When to study

LET GO

January

Week I BOSS OF MY BRAIN

Week 2 BELLY BREATHING

Week 3 FIVE SECOND LIGHTSWITCH

Week 4 POSITIVETHOUGHTS

February

Week I POSITIVEWORDS

Week 2 POSITIVE ACTIONS

Week 3 CLAIM RESPONSIBILITY

Week 4 LET GO

March

Week I FOR-GIVE

Week 2 WHAT IF

Week 3 REALITY CHECK

Week 4 ULTIMATE FREEDOM

April

Week I BOSS OF MY BRAIN

Week 2 BELLY BREATHING

Week 3 FIVE SECOND LIGHTSWITCH

Week 4 POSITIVE THOUGHTS

May

Week I POSITIVEWORDS Week 2 POSITIVE ACTIONS

Week 3 CLAIM RESPONSIBILITY

Week 4 LET GO

lune

Week I FOR-GIVE

Week 2 WHAT IF

Week 3 REALITY CHECK

Week 4 ULTIMATE FREEDOM

July

Week I BOSS OF MY BRAIN

Week 2 BELLY BREATHING

Week 3 FIVE SECOND LIGHTSWITCH

Week 4 POSITIVETHOUGHTS

August

Week I POSITIVEWORDS

Week 2 POSITIVE ACTIONS

Week 3 CLAIM RESPONSIBILITY

Week 4 LET GO

September

Week I FOR-GIVE

Week 2 WHAT IF

Week 3 REALITY CHECK

Week 4 ULTIMATE FREEDOM

October

Week I BOSS OF MY BRAIN

Week 2 BELLY BREATHING

Week 3 FIVE SECOND

Week 4 POSITIVE THOUGHTS

November

Week I POSITIVE WORDS Week 2 POSITIVE ACTIONS

Week 3 CLAIM RESPONSIBILITY

Week 4 LET GO

December

Week I FOR-GIVE

Week 2 WHAT IF

Week 3 REALITY CHECK

Week 4 ULTIMATE FREEDOM

LET GO Meeting

Hold this Meeting on the following weeks: 4th week of February, May, August, & November

Administrative Duties and Details

If there are announcements, administrative details, voting, or distribution of materials, these tasks are to be conducted before your meeting begins.

I. Group Circles (Read Aloud)

"PowerUp GOGI and all GOGI studies are defined by our GOGI Life Tool Calendar and our Circle Groups. If we have not already done so, at this time let's break from the larger group meeting into our Circle Groups of 5-12 participants."

2. Start Your Meeting (Read Aloud)

"The GOGI Life Tools are studied worldwide according to the GOGI Life Tool Calendar. We unite with others according to this schedule, so no one will feel they are alone in their effort to make positive decisions. We believe in everyone's ability to benefit from this positive community of individuals united in the GOGI Life Tool Calendar. Therefore, we call this PowerUp GOGI LET GO Meeting to order, and we join in the Tool being studied by Students of GOGI everywhere."

3. Review of The Tools (Read Aloud)

BOSS OF MY BRAIN
BELLY BREATHING
FIVE SECOND LIGHTSWITCH
POSITIVE THOUGHTS
POSITIVE WORDS
POSITIVE ACTIONS
CLAIM RESPONSIBILITY
LET GO
FOR-GIVE
WHAT IF
REALITY CHECK
ULTIMATE FREEDOM

4. The PowerUp GOGI Purpose (Read Aloud)

"The objective of PowerUp GOGI Meetings is to reinforce the use of the GOGI Life Tools and support positive community experiences. We accomplish our objective through the study of the GOGI Life Tools shared in Circle Groups according to the GOGI Life Tool Calendar."

5. Group Check-In

Each group member is given the opportunity to "check-in" and share one positive thing that happened during the week.

LET GO Meeting

6. LET GO Tool Reading

A volunteer may share all or part of the following Tool information.

GOGI Life Tool Basics LET GO

The dates of study for LET GO: 4th week of February, May, August, and November

LET GO Objective

The LET GO GOGI Life Tool helps you move forward in creating your optimal life. When using LET GO as a GOGI Life Tool, you are empowered to disconnect from past harms and hurts and define today on today's terms, not from events of the past. LET GO frees you to lighten your load and create more space for possibilities.

LET GO Statement of Ownership

Using LET GO, I focus on the present and move beyond my past. LET GO allows me to instantly disconnect from anything standing in the way of my ability to create my optimal life.

LET GO Keywords

Hand/Squash/Toss. When bothered, I put the aggravating thoughts and feelings in my hand, squash them, and toss them away from me.

LET GO Basics

You may find you are able to make the best decisions when you are not suffering from the harms of the past. When you consider each day as holding unlimited potential for good, you naturally move beyond the pain and suffering of the past. LET GO gives you a method to get to a place where you can create positivity, regardless of your past.

While some individuals believe they must suffer or they deserve to suffer, they can use LET GO to relieve themselves and others of suffering. LET GO permits the most positive decisions. Placing a thought or a feeling in your hand, squashing it, and tossing it far from you, is one way of protecting yourself and others. When you do this, you act and react in the present, and do not bring pain from the past into the current situation.

<u>In the Hand</u> - When feelings and thoughts are in your heart or head, your decisions may be impacted by those thoughts and feelings. By holding out your hand and imagining these things in the palm of your hand, you may experience relief or a sense of lightness. You can experience this by simply placing those things in your hand.

<u>Squash it</u> - When you tightly close your hand around the thoughts or feelings, you symbolically squash those things that have troubled you.

<u>Toss it</u> - When you toss the crumpled past away, you create the space to move forward with your life, unhampered by the past.

7. Thought Provoking Question

The group facilitator asks one of the questions below. Group members volunteer to share their answer to the question.

Thought Provoking Questions

- ? Some people have a difficult time letting go of past harms they caused or experienced. Why do you think this is so?
- **?** If your life is not limited by events in the past, what is possible for you?
- **?** Some people feel guilt or shame in using LET GO for harms they caused. Why might this be so? For those who believe this, how could LET GO be used to help?
- **?** How could LET GO, as a GOGI Life Tool, have helped you as a child? Teen? Young adult?
- **?** What does HAND/SQUASH/TOSS permit you to do?
- **?** What is the difference between the act of letting go and the GOGI Life Tool LET GO?
- Piscuss some things you simply are not ready to use this Tool with and other things where the GOGI Life Tool LET GO has been helpful.

8. LET GO Activity

On the following pages are activity options.

Activity Options

The HAND, SQUASH, TOSS

Group facilitator walks the group through this activity.

- I. Think of something that bothers you. You can write this down on a piece of paper.
- 2. Place your paper in your hand, or imagine the bothersome thing in the palm of your hand.
- 3. Go ahead and squash it. Crumple up all the emotions around this thing.
- 4. Toss it.

(If your group wants, you can put everyone's squashables in one big pile, or put them all in a trash can so everyone can be free together. We call this Hand, Squash, Toss. Put it in your Hand, Squash it, and Toss it for from you.)

Give the opportunity for group members to share what they LET GO of with the group.

Activity Options Continued

Let Go

The group facilitator leads the group members through the following.

"LET GO is a great Tool to use for small things or irritations. List three small things that irritate or bother you that if you LET GO you would have a more positive experience. Doing this gives you the ability to use LET GO on the bigger and more difficult situations."

The facilitator asks the group members to share.

Personal LET GO Lists

Each group member is invited to write down a list of things they want to move beyond. This list represents things in their lives that have held them back. A conversation is held about that list.

Members discuss the possibility of practicing the LET GO GOGI Life Tool during the week on these items.

9. Applying LET GO

(Group Member Discussion)

Members of the group are invited to share personal experiences related to this week's Tool. Challenges in applying the Tool are also discussed. Open dialogue includes all group members the opportunity to share for equal amounts of time.

IO. Weekly Statement of Intention

Each member of the group is encouraged to complete this sentence: "It is my intention this week to______."

II. The GOGI Pledge of Service (Read Aloud)

"All Students of GOGI unite with our GOGI Pledge of Service. This pledge defines our purpose and is repeated at the end of every PowerUp GOGI Meeting. Remaining in your Circle Groups, each group will rotate leading the pledge for the larger group if there are multiple Circle Groups in the same room. As we close this PowerUp GOGI Meeting, we unite as a community with our pledge to be of service. Please repeat after me:

GOGI Pledge of Service

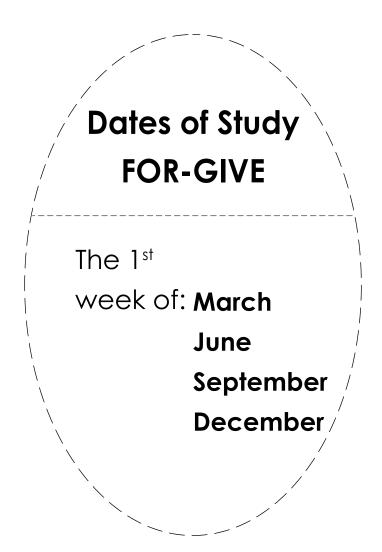
May our commitment (repeat)
To the study of GOGI (repeat)
Grant us the joy (repeat)
Of giving and receiving (repeat)
So that our inner freedom (repeat)
May be of maximum service (repeat)
To those we love (repeat)
And infinite others (repeat)"

I2. Tidy Up Time (Read Aloud)

"We thank you for participating in this week's PowerUp GOGI Meeting. Our next meeting will be held (day/time/place) and the Tool to be discussed according to the GOGI Calendar will be the Tool (refer to calendar). If holding a meeting in a shared room, please let us leave this room clean and tidy for the next group."

PowerUp GOGI

FOR-GIVE Meeting



When to study

FOR-GIVE

January

Week I BOSS OF MY BRAIN

Week 2 BELLY BREATHING

Week 3 FIVE SECOND LIGHTSWITCH

Week 4 POSITIVE THOUGHTS

February

Week I POSITIVE WORDS

Week 2 POSITIVE ACTIONS

Week 3 CLAIM RESPONSIBILITY

Week 4 LET GO

March

Week | FOR-GIVE

Week 2 WHAT IF

Week 3 REALITY CHECK

Week 4 ULTIMATE FREEDOM

April

Week I BOSS OF MY BRAIN

Week 2 BELLY BREATHING

Week 3 FIVE SECOND LIGHTSWITCH

Week 4 POSITIVETHOUGHTS

May

Week I POSITIVE WORDS

Week 2 POSITIVE ACTIONS

Week 3 CLAIM RESPONSIBILITY

Week 4 LET GO

June

Week | FOR-GIVE

Week 2 WHAT IF

Week 3 REALITY CHECK

Week 4 ULTIMATE FREEDOM

July

Week I BOSS OF MY BRAIN

Week 2 BELLY BREATHING

Week 3 FIVE SECOND

Week 4 POSITIVE THOUGHTS

August

Week I POSITIVEWORDS

Week 2 POSITIVE ACTIONS

Week 3 CLAIM RESPONSIBILITY

Week 4 LET GO

September

Week | FOR-GIVE

Week 2 WHAT IF

Week 3 REALITY CHECK

Week 4 ULTIMATE FREEDOM

October

Week I BOSS OF MY BRAIN

Week 2 BELLY BREATHING

Week 3 FIVE SECOND

Week 4 POSITIVE THOUGHTS

November

Week 1 POSITIVE WORDS

Week 2 POSITIVE ACTIONS

Week 3 CLAIM RESPONSIBILITY

Week 4 LET GO

December

Week | FOR-GIVE

Week 2 WHAT IF

Week 3 REALITY CHECK

Week 4 ULTIMATE FREEDOM

FOR-GIVE Meeting

Hold this Meeting on the following weeks: 1st week of March, June, September, & December

Administrative Duties and Details

If there are announcements, administrative details, voting, or distribution of materials, these tasks are to be conducted before your meeting begins.

I. Group Circles (Read Aloud)

"PowerUp GOGI and all GOGI studies are defined by our GOGI Life Tool Calendar and our Circle Groups. If we have not already done so, at this time let's break from the larger group meeting into our Circle Groups of 5-12 participants."

2. Start Your Meeting (Read Aloud)

"The GOGI Life Tools are studied worldwide according to the GOGI Life Tool Calendar. We unite with others according to this schedule, so no one will feel they are alone in their effort to make positive decisions. We believe in everyone's ability to benefit from this positive community of individuals united in the GOGI Life Tool Calendar. Therefore, we call this PowerUp GOGI FOR-GIVE Meeting to order, and we join in the Tool being studied by Students of GOGI everywhere."

3. Review of The Tools (Read Aloud)

BOSS OF MY BRAIN
BELLY BREATHING
FIVE SECOND LIGHTSWITCH
POSITIVE THOUGHTS
POSITIVE WORDS
POSITIVE ACTIONS
CLAIM RESPONSIBILITY
LET GO
FOR-GIVE
WHAT IF
REALITY CHECK
ULTIMATE FREEDOM

4. The PowerUp GOGI Purpose (Read Aloud)

"The objective of PowerUp GOGI Meetings is to reinforce the use of the GOGI Life Tools and support positive community experiences. We accomplish our objective through the study of the GOGI Life Tools shared in Circle Groups according to the GOGI Life Tool Calendar."

5. Group Check-In

Each group member is given the opportunity to "check-in" and share one positive thing that happened during the week.

FOR-GIVE Meeting

6. FOR-GIVE Tool Reading

A volunteer may share all or part of the following Tool information.

GOGI Life Tool Basics FOR-GIVE

The dates of study for FOR-GIVE Ist week of March, June, September, and December

FOR-GIVE Objective

FOR-GIVE is the GOGI Life Tool of safety. For you to give back to your family, friends, or society, you must be safe from harm. With this Tool, you make certain you are safe from harm so you can begin to be of service to others. FOR-GIVE is used to get a safe distance from the harm you caused or the harm you experienced, whether in your control or completely out of your control.

FOR-GIVE Statement of Ownership

The FOR-GIVE Tool reminds me to maintain distance from harm so I may contribute positively to the lives of others. For me to create a life of purpose and meaning, I create a safe distance from harm.

FOR-GIVE Keywords

For me to Give, I need distance from harm. I keep distance from anything that would harm anyone or me.

FOR-GIVE Basics

You may want to help someone who is suffering, or you may believe that your suffering may help someone avoid their own. It is human nature to want to help, especially when you experience the hope that life can be more than pain and harm. A key to realizing a life full of purpose is your ability to maintain a safe distance from any and all future harm. When you commit to remaining safe from harm, you can help others find that safety as well.

<u>FOR-GIVE vs forgiveness</u> - FOR-GIVE as a GOGI Life Tool is not the same as the act of forgiveness. Forgiveness is important, but before true forgiveness is possible, you will need safety from future harm. There is little point in forgiving someone for stealing your money if they consistently reach into your pockets for more. In this case, it is not wise to forgive them. Forgiveness requires safety from future harm, or it simply leaves you vulnerable to additional harm.

<u>FOR-GIVE aids forgiveness</u> - Once you are safe from harm, the process of true and lasting forgiveness can unfold. Until you are safe, it may not be wise to try to forgive.

7. Thought Provoking Question

The group facilitator asks one of the questions below. Group members volunteer to share their answer to the question.

Thought Provoking Questions

- What is the difference between forgiveness as something you do and FOR-GIVE as a GOGI Life Tool?
- **?** How might forgiveness be easier when you use the GOGI Life Tool FOR-GIVE?
- **?** Why do you think individuals are not often taught to acknowledge their safety in the process of forgiveness?
- **?** What will you want to do once you are a safe distance from harm? How will you give back and share your wisdom?
- **?** How would you describe the GOGI Life Tool FOR-GIVE to a friend?
- Why do you think some people call the GOGI Life Tool FOR-GIVE the GOGI "Safety Tool"?
- **?** Are there present or prior decisions you would have made differently if you were skilled in the Tool FOR-GIVE? Explain.

8. FOR-GIVE Activity

On the following pages are activity options.

Activity Options

For Me to Give

Group members are asked to share one thing that is difficult to forgive. This could be a lie, being stolen from, or it could be a bigger thing that is difficult to forgive. It could be something you have done.

The facilitator asks the speaker to share with the group if they are still in danger of having this thing happen again.

The facilitator asks what it would take to be safe enough FOR you to GIVE and FOR you to start GIVING back to others.

The group discusses safety and the importance of safety in giving back.

Activity Options Continued

FOR-GIVE for Forgiveness

Volunteers share something harmful they did or experienced. As an example, "I started my younger sister on meth", or "I was beaten by my stepfather until I ran away". As a group, hold a discussion about if forgiveness is possible, considering that the Tool FOR-GIVE requires safety from harm.

Forgiveness vs. FOR-GIVE

Discuss the difference between forgiveness and the GOGI Life Tool FOR-GIVE. How are they different and how are they related to each other?

9. Applying FOR-GIVE

(Group Member Discussion)

Members of the group are invited to share personal experiences related to this week's Tool. Challenges in applying the Tool are also discussed. Open dialogue includes all group members the opportunity to share for equal amounts of time.

IO. Weekly Statement of Intention

Each	member	of	the	group	is	encouraged	to				
complete this sentence: "It is my intention this week											
to				<u>*</u>							

II. The GOGI Pledge of Service (Read Aloud)

"All Students of GOGI unite with our GOGI Pledge of Service. This pledge defines our purpose and is repeated at the end of every PowerUp GOGI Meeting. Remaining in your Circle Groups, each group will rotate leading the pledge for the larger group if there are multiple Circle Groups in the same room. As we close this PowerUp GOGI Meeting, we unite as a community with our pledge to be of service. Please repeat after me:

GOGI Pledge of Service

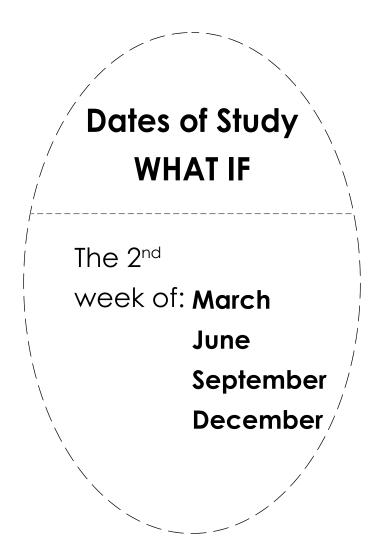
May our commitment (repeat)
To the study of GOGI (repeat)
Grant us the joy (repeat)
Of giving and receiving (repeat)
So that our inner freedom (repeat)
May be of maximum service (repeat)
To those we love (repeat)
And infinite others (repeat)"

I2. Tidy Up Time (Read Aloud)

"We thank you for participating in this week's PowerUp GOGI Meeting. Our next meeting will be held (day/time/place) and the Tool to be discussed according to the GOGI Calendar will be the Tool (refer to calendar). If holding a meeting in a shared room, please let us leave this room clean and tidy for the next group."

PowerUp GOGI

WHAT IF Meeting



When to study

WHAT IF

January

Week I BOSS OF MY BRAIN

Week 2 BELLY BREATHING

Week 3 FIVE SECOND LIGHTSWITCH

Week 4 POSITIVE THOUGHTS

February

Week I POSITIVE WORDS

Week 2 POSITIVE ACTIONS

Week 3 CLAIM RESPONSIBILITY

Week 4 LET GO

March

Week I FOR-GIVE

Week 2 WHAT IF

Week 3 REALITY CHECK

Week 4 ULTIMATE FREEDOM

April

Week I BOSS OF MY BRAIN

Week 2 BELLY BREATHING

Week 3 FIVE SECOND LIGHTSWITCH

Week 4 POSITIVE THOUGHTS

May

Week I POSITIVE WORDS

Week 2 POSITIVE ACTIONS

Week 3 CLAIM RESPONSIBILITY

Week 4 LET GO

June

Week I FOR-GIVE

Week 2 WHAT IF

Week 3 REALITY CHECK

Week 4 ULTIMATE FREEDOM

July

Week I BOSS OF MY BRAIN

Week 2 BELLY BREATHING

Week 3 FIVE SECOND

Week 4 POSITIVE THOUGHTS

August

Week I POSITIVEWORDS

Week 2 POSITIVE ACTIONS

Week 3 CLAIM RESPONSIBILITY

Week 4 LET GO

September

Week | FOR-GIVE

Week 2 WHAT IF

Week 3 REALITY CHECK

Week 4 ULTIMATE FREEDOM

October

Week I BOSS OF MY BRAIN

Week 2 BELLY BREATHING

Week 3 FIVE SECOND

Week 4 POSITIVE THOUGHTS

November

Week 1 POSITIVE WORDS

Week 2 POSITIVE ACTIONS

Week 3 CLAIM RESPONSIBILITY

Week 4 LET GO

December

Week I FOR-GIVE

Week 2 WHAT IF

Week 3 REALITY CHECK

Week 4 ULTIMATE FREEDOM

WHAT IF Meeting

Hold this Meeting on the following weeks: 2nd week of March, June, September, & December

Administrative Duties and Details

If there are announcements, administrative details, voting, or distribution of materials, these tasks are to be conducted before your meeting begins.

I. Group Circles (Read Aloud)

"PowerUp GOGI and all GOGI studies are defined by our GOGI Life Tool Calendar and our Circle Groups. If we have not already done so, at this time let's break from the larger group meeting into our Circle Groups of 5-12 participants."

2. Start Your Meeting (Read Aloud)

"The GOGI Life Tools are studied worldwide according to the GOGI Life Tool Calendar. We unite with others according to this schedule, so no one will feel they are alone in their effort to make positive decisions. We believe in everyone's ability to benefit from this positive community of individuals united in the GOGI Life Tool Calendar. Therefore, we call this PowerUp GOGI WHAT IF Meeting to order, and we join in the Tool being studied by Students of GOGI everywhere."

3. Review of The Tools (Read Aloud)

BOSS OF MY BRAIN
BELLY BREATHING
FIVE SECOND LIGHTSWITCH
POSITIVE THOUGHTS
POSITIVE WORDS
POSITIVE ACTIONS
CLAIM RESPONSIBILITY
LET GO
FOR-GIVE
WHAT IF
REALITY CHECK
ULTIMATE FREEDOM

4. The PowerUp GOGI Purpose (Read Aloud)

"The objective of PowerUp GOGI Meetings is to reinforce the use of the GOGI Life Tools and support positive community experiences. We accomplish our objective through the study of the GOGI Life Tools shared in Circle Groups according to the GOGI Life Tool Calendar."

5. Group Check-In

Each group member is given the opportunity to "check-in" and share one positive thing that happened during the week.

WHAT IF Meeting

6. WHAT IF Tool Reading

A volunteer may share all or part of the following Tool information.

GOGI Life Tool Basics WHAT IF

The dates of study for WHAT IF: 2nd week of March, June, September, and December

WHAT IF Objective

WHAT IF is the Tool you can use to instantly access the big picture and a wider perspective for every situation. With WHAT IF, you are instantly removed from automatic thinking and old habit reactions and propelled into the power to create the optimal outcome. Using WHAT IF empowers you to make positive future decisions, and not be held back by the limiting choices of your past.

WHAT IF Statement of Ownership

WHAT IF permits me to see possibilities and options I might otherwise overlook. Today, I use WHAT IF because I am not defined by my past. Using WHAT IF, I am defined by each decision I make today.

WHAT IF Keywords

What if I am not my past? No to the past = yes to the future.

WHAT IF Basics

You can use this GOGI Life Tool to consider a possible positive or negative outcome. You can use WHAT IF to define yourself beyond the mistakes of the past. Using WHAT IF helps you unlock from self-defeating beliefs about who you are, what you are, and what you can do today. WHAT IF lifts the lid off the limits of the past and permits you to see more options available for creating your life. In reality, you are only defined by your past to the extent that you repeat similar behavior. WHAT IF also helps you align with a new identity, permitting you to define yourself by today's decisions, not yesterday's. Asking yourself, "What if I am not my past?" is a solid use of the WHAT IF Tool.

<u>WHAT IF for the negative</u> - When you use WHAT IF to consider a negative outcome, you have the power of conscious choice. You can decide if the negative outcome is your best or only option, or you can decide to create a positive alternative.

WHAT IF for the positive – When you use WHAT IF to consider a possible positive outcome, you open the channels of hope. Having awareness of positive possibilities may be the first step toward positive and lasting change.

WHAT IF for your past – By asking yourself, "WHAT IF I am not my past?" you have the option to define yourself beyond the limits of your past.

7. Thought Provoking Question

The group facilitator asks one of the questions below. Group members volunteer to share their answer to the question.

Thought Provoking Questions

- **?** What does the question "WHAT IF you are not your past?" mean in your own life?
- **?** When you consider your life's choices, how many of them have been made after considering negative and positive outcomes and how many have been made without consideration of outcomes?
- **?** Why do many individuals only consider outcomes from a place of regret rather than preparation?
- **?** What are some of the beliefs you have stored in the Old Habit Part of your brain and why do they no longer serve you?

8. WHAT IF Activity

On the following pages are activity options.

Activity Options

Looking into the Future

Each group member is given a chance to make a statement. Example: "WHAT IF I drink water instead of beer for the rest of my life?" or, "WHAT IF I go back to school and graduate?"

The group members are asked to respond with possible outcomes. For example, "If you only drink water, then you would remain sober."

Repeat this until each group member has an opportunity to state a WHAT IF scenario.

WHAT IF Commitments

Each member of the group identifies one action or activity they are willing to do during the coming week, stating, "My WHAT IF is that I will (state their commitment) this week." Each member is given the opportunity to identify a WHAT IF commitment and share this with the group.

Activity Options Continued

WHAT IF Shuffle (Ideal for In-Person Groups)

Each group member can write down several WHAT IF situations on pieces of paper. Mix the pieces of paper together. Have each group member pull a piece of paper and read it. Group members discuss possible outcomes for each scenario.

The Limit Buster

Someone in the group shares one limiting belief they have about their situation, their life, their relationships, or their future. Each member of the group uses WHAT IF to bust their limitations and widen their perspective of what is possible saying, "I hear you, and WHAT IF...", providing an alternative choice for them to consider. This is repeated with any volunteer willing to share a current or past limiting belief.

9. Applying WHAT IF

(Group Member Discussion)

Members of the group are invited to share personal experiences related to this week's Tool. Challenges in applying the Tool are also discussed. Open dialogue includes all group members the opportunity to share for equal amounts of time.

IO. Weekly Statement of Intention

Each	member	of	the	group	is	encouraged	to
comp	lete this se	nte	nce: "	'It is my	int	ention this we	ek
to				•			

II. The GOGI Pledge of Service (Read Aloud)

"All Students of GOGI unite with our GOGI Pledge of Service. This pledge defines our purpose and is repeated at the end of every PowerUp GOGI Meeting. Remaining in your Circle Groups, each group will rotate leading the pledge for the larger group if there are multiple Circle Groups in the same room. As we close this PowerUp GOGI Meeting, we unite as a community with our pledge to be of service. Please repeat after me:

GOGI Pledge of Service

May our commitment (repeat)
To the study of GOGI (repeat)
Grant us the joy (repeat)
Of giving and receiving (repeat)
So that our inner freedom (repeat)
May be of maximum service (repeat)
To those we love (repeat)
And infinite others (repeat)

I2. Tidy Up Time (Read Aloud)

"We thank you for participating in this week's PowerUp GOGI Meeting. Our next meeting will be held (day/time/place) and the Tool to be discussed according to the GOGI Calendar will be the Tool (refer to calendar). If holding a meeting in a shared room, please let us leave this room clean and tidy for the next group."

PowerUp GOGI

REALITY CHECK Meeting

Dates of Study REALITY CHECK

The 3rd

week of: March

June

September

December /

When to study REALITY CHECK

January

Week I BOSS OF MY BRAIN

Week 2 BELLY BREATHING

Week 3 FIVE SECOND

Week 4 POSITIVE THOUGHTS

February

Week I POSITIVE WORDS

Week 2 POSITIVE ACTIONS

Week 3 CLAIM RESPONSIBILITY

Week 4 LET GO

March

Week I FOR-GIVE

Week 2 WHAT IF

Week 3 REALITY CHECK

Week 4 ULTIMATE FREEDOM

April

Week I BOSS OF MY BRAIN

Week 2 BELLY BREATHING

Week 3 FIVE SECOND LIGHTSWITCH

Week 4 POSITIVETHOUGHTS

May

Week 1 POSITIVE WORDS

Week 2 POSITIVE ACTIONS

Week 3 CLAIM RESPONSIBILITY

Week 4 LET GO

June

Week I FOR-GIVE

Week 2 WHAT IF

Week 3 REALITY CHECK

Week 4 ULTIMATE FREEDOM

July

Week I BOSS OF MY BRAIN

Week 2 BELLY BREATHING

Week 3 FIVE SECOND

Week 4 POSITIVE THOUGHTS

August

Week I POSITIVEWORDS

Week 2 POSITIVE ACTIONS

Week 3 CLAIM RESPONSIBILITY

Week 4 LET GO

September

Week I FOR-GIVE

Week 2 WHAT IF

Week 3 REALITY CHECK

Week 4 LIITIMATE FREEDOM

October

Week I BOSS OF MY BRAIN

Week 2 BELLY BREATHING

Week 3 FIVE SECOND

Week 4 POSITIVE THOUGHTS

November

Week 1 POSITIVE WORDS

Week 2 POSITIVE ACTIONS

Week 3 CLAIM RESPONSIBILITY

Week 4 LET GO

December

Week I FOR-GIVE

Week 2 WHAT IF

Week 3 REALITY CHECK

Week 4 ULTIMATE FREEDOM

REALITY CHECK Meeting

Hold this Meeting on the following weeks: 3rd week of March, June, September, & December

Administrative Duties and Details

If there are announcements, administrative details, voting, or distribution of materials, these tasks are to be conducted before your meeting begins.

I. Group Circles (Read Aloud)

"PowerUp GOGI and all GOGI studies are defined by our GOGI Life Tool Calendar and our Circle Groups. If we have not already done so, at this time let's break from the larger group meeting into our Circle Groups of 5-12 participants."

2. Start Your Meeting (Read Aloud)

"The GOGI Life Tools are studied worldwide according to the GOGI Life Tool Calendar. We unite with others according to this schedule, so no one will feel they are alone in their effort to make positive decisions. We believe in everyone's ability to benefit from this positive community of individuals united in the GOGI Life Tool Calendar. Therefore, we call this PowerUp GOGI REALITY CHECK Meeting to order, and we join in the Tool being studied by Students of GOGI everywhere."

3. Review of The Tools (Read Aloud)

BOSS OF MY BRAIN
BELLY BREATHING
FIVE SECOND LIGHTSWITCH
POSITIVE THOUGHTS
POSITIVE WORDS
POSITIVE ACTIONS
CLAIM RESPONSIBILITY
LET GO
FOR-GIVE
WHAT IF
REALITY CHECK
ULTIMATE FREEDOM

4. The PowerUp GOGI Purpose (Read Aloud)

"The objective of PowerUp GOGI Meetings is to reinforce the use of the GOGI Life Tools and support positive community experiences. We accomplish our objective through the study of the GOGI Life Tools shared in Circle Groups according to the GOGI Life Tool Calendar."

5. Group Check-In

Each group member is given the opportunity to "check-in" and share one positive thing that happened during the week.

REALITY CHECK Meeting

6. REALITY CHECK Tool Reading

A volunteer may share all or part of the following Tool information.

GOGI Life Tool Basics REALITY CHECK

The dates of study for REALITY CHECK: 3rd week of March, June, September, and December

REALITY CHECK Objective

REALITY CHECK is the GOGI Life Tool to help you acknowledge that you are human and mistakes do not dictate or limit possibilities. REALITY CHECK also helps you move beyond the mistakes and steadily toward creating your life with greater commitment, knowledge, experience, and resources. REALITY CHECK lets you understand that ten steps forward and two steps back is still eight steps ahead.

REALITY CHECK Statement of Ownership

My Tool REALITY CHECK helps me create minuteby-minute successes with how I now understand mistakes. REALITY CHECK means ten steps forward and two steps back is actually eight steps ahead of where I once was. With REALITY CHECK, my progress is mine to celebrate and build upon.

REALITY CHECK Keywords

The Ten and Two Rule: Ten Steps Forward and Two Steps Back is Still Eight Steps Ahead.

REALITY CHECK Basics

As humans, we inherently want to create lives that bring us joy. The challenge is when we see temporary joy played out in the lives of others. Oftentimes, what we are witnessing is not joy at all, but the futile struggle to find joy in ways that are not lasting. By the time we realize this, we are in too deep and habits are formed too deeply to be easily reconstructed. Not only that, in our youth we do not have the inherent wisdom we gather along life's journey. At some point, however, we want to change but we fumble, fall, and make mistakes that oftentimes disable our progress and damages our self-esteem. This is where REALITY CHECK comes in handy.

REALITY CHECK is a Tool that helps you overcome the reality that old habits and limiting beliefs are often a challenge to change; This is because REALITY CHECK offers our Ten and Two Rule: Ten Steps Forward and Two Steps Back is still Eight Steps Ahead. When you truly understand this, you are able to quickly regain your footing for the journey ahead when missteps are taken.

7. Thought Provoking Question

The group facilitator asks one of the questions below. Group members volunteer to share their answer to the question.

Thought Provoking Questions

- **?** Do you focus more on your past mistakes or your current successes and why?
- **?** Do you think growing up you placed a lot of attention on failures or fear of failure? Why do you think many young people do this?
- **?** Do you think it is possible to mess up and not consider yourself a mess-up?
- **?** Do you think it is possible to define mistakes as temporary losses rather than total losses?
- **?** Explain how using the GOGI Life Tool REALITY CHECK may have been helpful in your past, present, or future.
- **?** Can you share an example of someone who has made terrible mistakes but has remained consistent in their efforts to improve?
- **?** What is the difference between having a reality check and using the GOGI Life Tool REALITY CHECK?

8. REALITY CHECK Activity

On the following pages are activity options.

Activity Options

Next Positive Action

The facilitator slowly shares a scenario or story. Group members assess if the choice was a step forward or backward and why.

An example: I had a test the next morning, but my friends invited me to go to a party. I decided I could study the material in the morning. (forward or backward?)

I was tired in the morning but studied until it was time to leave for class, (forward or backward?)

My car ran out of gas and I missed class. (forward or backward?)

I emailed the teacher and scheduled a make-up test for the next day. (forward or backward?)

Any scenario can be used and the group can engage in a lively discussion about forward or backward.

A New Reality

Each group member is asked to share one instance where they naturally used REALITY CHECK, even if they did not know it was a GOGI Life Tool.

Activity Options Continued

Ten and Two Rule (Ideal for In-Person Groups)

One at a time, each group member states five positive things they have done, taking one step forward with each positive action. They also state one or two negative things that they have done and when doing so, they take steps back.

The group discusses how the positives outweigh the mistakes.

The Reality of Others

Using REALITY CHECK is also an option for dealing with others. Ask a volunteer to share a disappointment they have had with the mistakes of another. Then, have them state 2-3 times they have been proud of that same person. Ask them to reflect on where they put their focus and attention on the mistakes or the successes of other individuals.

What Defines You

Using small pieces of paper, write three mistakes or setbacks on one side of the paper. On the other side, write "My REALITY CHECK is that I ..." and list six accomplishments or good qualities. A volunteer points to a group member and asks, "What defines you?" The responding individual says "Three recent mistakes were..." and reads each of the mistakes. Turning the paper over, they say, "My REALITY CHECK is that I..." and they read their list of six accomplishments. The group discusses the tendency to define our lives by mistakes and how REALITY CHECK can keep us on task.

9. Applying REALITY CHECK

(Group Member Discussion)

Members of the group are invited to share personal experiences related to this week's Tool. Challenges in applying the Tool are also discussed. Open dialogue includes all group members the opportunity to share for equal amounts of time.

IO. Weekly Statement of Intention

Each member of the group is encouraged to complete this sentence: "It is my intention this week to_____."

II. The GOGI Pledge of Service (Read Aloud)

"All Students of GOGI unite with our GOGI Pledge of Service. This pledge defines our purpose and is repeated at the end of every PowerUp GOGI Meeting. Remaining in your Circle Groups, each group will rotate leading the pledge for the larger group if there are multiple Circle Groups in the same room. As we close this PowerUp GOGI Meeting, we unite as a community with our pledge to be of service. Please repeat after me:

REALITY CHECK Meeting

GOGI Pledge of Service

May our commitment (repeat)
To the study of GOGI (repeat)
Grant us the joy (repeat)
Of giving and receiving (repeat)
So that our inner freedom (repeat)
May be of maximum service (repeat)
To those we love (repeat)
And infinite others (repeat)

I2. Tidy Up Time (Read Aloud)

"We thank you for participating in this week's PowerUp GOGI Meeting. Our next meeting will be held (day/time/place) and the Tool to be discussed according to the GOGI Calendar will be the Tool (refer to calendar). If holding a meeting in a shared room, please let us leave this room clean and tidy for the next group."

PowerUp GOGI

ULTIMATE FREEDOM Meeting

Dates of Study ULTIMATE FREEDOM

The 4th

week of: March

June

September

December /

When to study ULTIMATE FREEDOM

January

Week I BOSS OF MY BRAIN

Week 2 BELLY BREATHING

Week 3 FIVE SECOND LIGHTSWITCH

Week 4 POSITIVE THOUGHTS

February

Week I POSITIVE WORDS

Week 2 POSITIVE ACTIONS

Week 3 CLAIM RESPONSIBILITY

Week 4 LET GO

March

Week I FOR-GIVE

Week 2 WHAT IF

Week 3 REALITY CHECK

Week 4 ULTIMATE FREEDOM

April

Week I BOSS OF MY BRAIN

Week 2 BELLY BREATHING

Week 3 FIVE SECOND LIGHTSWITCH

Week 4 POSITIVETHOUGHTS

May

Week 1 POSITIVE WORDS

Week 2 POSITIVE ACTIONS

Week 3 CLAIM RESPONSIBILITY

Week 4 LET GO

June

Week I FOR-GIVE

Week 2 WHAT IF

Week 3 REALITY CHECK
Week 4 ULTIMATE FREEDOM

July

Week I BOSS OF MY BRAIN

Week 2 BELLY BREATHING

Week 3 FIVE SECOND

Week 4 POSITIVE THOUGHTS

August

Week I POSITIVEWORDS

Week 2 POSITIVE ACTIONS

Week 3 CLAIM RESPONSIBILITY

Week 4 LET GO

September

Week I FOR-GIVE

Week 2 WHAT IF

Week 3 REALITY CHECK

Week 4 ULTIMATE FREEDOM

October

Week I BOSS OF MY BRAIN

Week 2 BELLY BREATHING

Week 3 FIVE SECOND LIGHTSWITCH

Week 4 POSITIVE THOUGHTS

November

Week I POSITIVE WORDS

Week 2 POSITIVE ACTIONS
Week 3 CLAIM RESPONSIBILITY

.

Week 4 LET GO

December

Week I FOR-GIVE

Week 2 WHAT IF

Week 3 REALITY CHECK

Week 4 ULTIMATE FREEDOM

ULTIMATE FREEDOM Meeting

Hold this Meeting on the following weeks: 4th week of March, June, September, & December

Administrative Duties and Details

If there are announcements, administrative details, voting, or distribution of materials, these tasks are to be conducted before your meeting begins.

I. Group Circles (Read Aloud)

"PowerUp GOGI and all GOGI studies are defined by our GOGI Life Tool Calendar and our Circle Groups. If we have not already done so, at this time let's break from the larger group meeting into our Circle Groups of 5-12 participants."

2. Start Your Meeting (Read Aloud)

"The GOGI Life Tools are studied worldwide according to the GOGI Life Tool Calendar. We unite with others according to this schedule, so no one will feel they are alone in their effort to make positive decisions. We believe in everyone's ability to benefit from this positive community of individuals united in the GOGI Life Tool Calendar. Therefore, we call this PowerUp GOGI ULTIMATE FREEDOM Meeting to order, and we join in the Tool being studied by Students of GOGI everywhere."

3. Review of The Tools (Read Aloud)

BOSS OF MY BRAIN
BELLY BREATHING
FIVE SECOND LIGHTSWITCH
POSITIVE THOUGHTS
POSITIVE WORDS
POSITIVE ACTIONS
CLAIM RESPONSIBILITY
LET GO
FOR-GIVE
WHAT IF
REALITY CHECK
ULTIMATE FREEDOM

4. The PowerUp GOGI Purpose (Read Aloud)

"The objective of PowerUp GOGI Meetings is to reinforce the use of the GOGI Life Tools and support positive community experiences. We accomplish our objective through the study of the GOGI Life Tools shared in Circle Groups according to the GOGI Life Tool Calendar."

5. Group Check-In

Each group member is given the opportunity to "check-in" and share one positive thing that happened during the week.

ULTIMATE FREEDOM Meeting

6. ULTIMATE FREEDOM Tool Reading

A volunteer may share all or part of the following Tool information.

GOGI Life Tool Basics ULTIMATE FREEDOM

The dates of study for ULTIMATE FREEDOM: 4th week of March, June, September, and December

ULTIMATE FREEDOM Objective

ULTIMATE FREEDOM is your GOGI Life Tool to use when you want the feeling of internal freedom. When using ULTIMATE FREEDOM, you may find ways to see each day as an opportunity to make the world a little better of a place because of the choices you are now making. Making the choice to be of service and creating positive experiences throughout each day is the core of ULTIMATE FREEDOM as a GOGI Life Tool.

ULTIMATE FREEDOM Statement of Ownership

When I choose to see each day as offering countless opportunities for me to be of value and contribute positively, this is when I am using my Tool ULTIMATE FREEDOM. With ULTIMATE FREEDOM, I enjoy the bigger picture of life and can be, and align with, a greater good for all those around me.

ULTIMATE FREEDOM Keywords

Being Free Is Up To Me – Living a life of service sets me internally free.

ULTIMATE FREEDOM Basics

You can use ULTIMATE FREEDOM to develop and/or maintain a sense of purpose in your life. With this Tool, you are empowered to create meaning and great value throughout the day. This is because ULTIMATE FREEDOM places you in the mindset of service. It helps you improve every situation, ease the mind of those who suffer or struggle, and help advance a positive perspective.

When you focus on seeing your day through the eyes of ULTIMATE FREEDOM, you may feel inclined to contribute more. You may notice more opportunities and more freedoms come your way. With the Tool ULTIMATE FREEDOM you may find yourself happier, find yourself more aware, and find that a general sense of abundance begins to overcome a previous sense of lack.

Being Free Is Up To Me – With your ULTIMATE FREEDOM GOGI Life Tool, you are empowered to design your days exactly as you see fit. You can begin your day knowing the world is a better place from your service. You can end your day with a glimpse of the internal freedom few individuals experience in their lifetime.

ULTIMATE FREEDOM Meeting

7. Thought Provoking Question

The group facilitator asks one of the questions below. Group members volunteer to share their answer to the question.

Thought Provoking Questions

- **?** Do you think that helping someone helps everyone? What are your thoughts?
- **?** How does it feel to help someone during a trying time? Why do you think most individuals feel good when they are helpful?
- Some individuals say that the GOGI Life Tool ULTIMATE FREEDOM helped them get over long-standing sadness or anger. Why might that be?
- **?** ULTIMATE FREEDOM is about being of service. How can this GOGI Life Tool lead us to experience a sense of internal freedom?
- **?** What is the difference between physical freedom and internal freedom?

8. ULTIMATE FREEDOM Activity

On the following pages are activity options.

Activity Options

7 Days of Freedom

Discuss specific ways the group members can be of service during the week. If possible, the entire group can agree on the same activity.

Suggested Service Project

The first group member suggests a service project for another group member to do during the next week. This individual accepts, rejects, or modifies the service project suggestion and then suggests a service project for another group member. Continue this process until every group member has a service project they are willing to complete in the upcoming week.

Internal Freedom

Each group member is asked to share a moment when they felt internally free. The group discusses how internal freedom is different from physical freedom.

Activity Options Continued

ULTIMATE FREEDOM Round Robin

A volunteer shares a situation where someone extended help or contributed positively to their day. They share how the act of service or friendship made them feel and what they thought. Group members take turns sharing stories of service.

Daily Service

Taking turns, each participant names one thing that can be done within 24 hours that is an act of service for someone else. One individual writes down the list. Then, once the list is assembled, each individual chooses two of the actions as things they will do in the coming week prior to the next PowerUp GOGI Meeting.

I Saw You

Taking turns, one volunteer singles out a group member and mentions a time when they witnessed that person being of service. Then, that individual picks the next person to do the same. This process is repeated until all group members have been acknowledged for one or more positive decision.

9. Applying ULTIMATE FREEDOM

(Group Member Discussion)

Members of the group are invited to share personal experiences related to this week's Tool. Challenges in applying the Tool are also discussed. Open dialogue includes all group members the opportunity to share for equal amounts of time.

IO. Weekly Statement of Intention

Each member of the group is encouraged to complete this sentence: "It is my intention this week to______."

II. The GOGI Pledge of Service (Read Aloud)

"All Students of GOGI unite with our GOGI Pledge of Service. This pledge defines our purpose and is repeated at the end of every PowerUp GOGI Meeting. Remaining in your Circle Groups, each group will rotate leading the pledge for the larger group if there are multiple Circle Groups in the same room. As we close this PowerUp GOGI Meeting, we unite as a community with our pledge to be of service. Please repeat after me:

ULTIMATE FREEDOM Meeting

GOGI Pledge of Service

May our commitment (repeat)
To the study of GOGI (repeat)
Grant us the joy (repeat)
Of giving and receiving (repeat)
So that our inner freedom (repeat)
May be of maximum service (repeat)
To those we love (repeat)
And infinite others (repeat)"

I2. Tidy Up Time (Read Aloud)

"We thank you for participating in this week's PowerUp GOGI Meeting. Our next meeting will be held (day/time/place) and the Tool to be discussed according to the GOGI Calendar will be the Tool (refer to calendar). If holding a meeting in a shared room, please let us leave this room clean and tidy for the next group."

PowerUp GOGI

Tool Review Meeting

Tool Review Meeting

Hold this Meeting after completion of Twelve Tool Meetings

Building a skill takes repetition and concentration. After 12 Tool meetings, it is important to review what your group has experienced. In this review, you solidify the learning. This Tool Review Meeting can be empowering, fun, and energetic as each member of the group is encouraged to share their journey and their daily application of GOGI Life Tools.

During the review process, please be mindful that your internal freedom is enhanced by your willingness to reach beyond your own needs and share the best of you with those around you. You truly are a solution for your community and this Tool Review Meeting should help you realize why that is a reality.

Acknowledging the progress made by group members can encourage continuation along a positive path. When we nurture the practice of reaching goals, we are encouraged and we encourage others to do the same.

Success comes in many forms. Success may be attending 15 meetings; That may be a very big success for that individual. Success may be someone speaking in front of a group for the very first time. No matter how big or how small, success is determined individually. During this meeting, we have an opportunity to share with others the successes we experienced as a result of our time together.

Administrative Duties and Details

If there are announcements, administrative details, voting, or distribution of materials, these tasks are to be conducted before your meeting begins.

I. Group Circles (Read Aloud)

"PowerUp GOGI and all GOGI studies are defined by our GOGI Life Tool Calendar and our Circle Groups. If we have not already done so, at this time let's break from the larger group meeting into our Circle Groups of 5-12 participants."

2. Start Your Meeting (Read Aloud)

"The GOGI Life Tools are studied worldwide according to the GOGI Life Tool Calendar. We unite with others according to this schedule, so no one will feel they are alone in their effort to make positive decisions. We believe in everyone's ability to benefit from this positive community of individuals united in the GOGI Life Tool Calendar. Therefore, we call this PowerUp GOGI Life Tool Review Meeting to order."

3. Review of The Tools (Read Aloud)

BOSS OF MY BRAIN
BELLY BREATHING
FIVE SECOND LIGHTSWITCH
POSITIVE THOUGHTS
POSITIVE WORDS
POSITIVE ACTIONS
CLAIM RESPONSIBILITY
LET GO
FOR-GIVE
WHAT IF
REALITY CHECK
UITIMATE FREEDOM

4. The PowerUp GOGI Purpose (Read Aloud)

"The objective of PowerUp GOGI Meetings is to reinforce the use of the GOGI Life Tools and support positive community experiences. We accomplish our objective through the study of the GOGI Life Tools shared in Circle Groups according to the GOGI Life Tool Calendar."

5. Review with Group

In your Circle Groups, review the following questions and engage in discussions utilizing available GOGI materials or texts.

- I. What are the names of the four Sets of Tools?
- 2. What Tools are in the set called Tools of the Body?
- 3. What Tools are in the set called Tools of Choice?
- 4. What Tools are in the set called Tools of Moving Forward?
- 5. What Tools are in the set called Tools of Creation?
- 6. What is your favorite GOGI Life Tool and why?
- 7. Can you recite any Keywords?
- 8. Why do GOGI studies rely on a calendar and what do you think about this?
- 9. Why were PowerUp GOGI Meetings created?
- Io. Why is a Team Building Meeting held after the Celebrate Success Meeting?
- II. Why is a Tool Review Meeting held after 12 Tool Meetings?
- 12. What might your Circle Group want to do next week for the Success Celebration?
- 13. Recap in your own words the value you place on your PowerUp GOGI Circle Group experience.

IO. The GOGI Pledge of Service (Read Aloud)

"All Students of GOGI unite with our GOGI Pledge of Service. This pledge defines our purpose and is repeated at the end of every PowerUp GOGI Meeting. Remaining in your Circle Groups, each group will rotate leading the pledge for the larger group if there are multiple Circle Groups in the same room. As we close this PowerUp GOGI Meeting, we unite as a community with our pledge to be of service. Please repeat after me:

GOGI Pledge of Service

May our commitment (repeat)
To the study of GOGI (repeat)
Grant us the joy (repeat)
Of giving and receiving (repeat)
So that our inner freedom (repeat)
May be of maximum service (repeat)
To those we love (repeat)
And infinite others (repeat)

II. Tidy Up Time (Read Aloud)

"We thank you for participating in this week's PowerUp GOGI Meeting. Our next meeting will be held (day/time/place) and this will be our Celebrate Success Meeting. If holding a meeting in a shared room, please let us leave this room clean and tidy for the next group."

PowerUp GOGI

Celebrate Success Meeting

Hold this Meeting after each Tool Review Meeting

Administrative Duties and Details

If there are announcements, administrative details, voting, or distribution of materials, these tasks are to be conducted before your meeting begins.

I. Group Circles (Read Aloud)

"PowerUp GOGI and all GOGI studies are defined by our GOGI Life Tool Calendar and our Circle Groups. If we have not already done so, at this time let's break from the larger group meeting into our Circle Groups of 5-12 participants."

2. Start Your Meeting (Read Aloud)

"The GOGI Life Tools are studied worldwide according to the GOGI Life Tool Calendar. We unite with others according to this schedule, so no one will feel they are alone in their effort to make positive decisions. We believe in everyone's ability to benefit from this positive community of individuals united in the GOGI Life Tool Calendar. We call this PowerUp GOGI Celebrate Success Meeting to order."

3. Review of The Tools (Read Aloud)

BOSS OF MY BRAIN

BELLY BREATHING

FIVE SECOND LIGHTSWITCH

POSITIVE THOUGHTS

POSITIVE WORDS

POSITIVE ACTIONS

CLAIM RESPONSIBILITY

LET GO

FOR-GIVE

WHAT IF

REALITY CHECK

4. The PowerUp GOGI Purpose (Read Aloud)

ULTIMATE FREEDOM

"The objective of PowerUp GOGI Meetings is to reinforce the use of the GOGI Life Tools and support positive community experiences. We accomplish our objective through the study of the GOGI Life Tools shared in Circle Groups according to the GOGI Life Tool Calendar."

5. Celebrate (To Be Read Aloud)

"To celebrate means to acknowledge progress, which is important in reinforcing lasting change. During this Celebrate Success Meeting, we acknowledge ourselves as individuals, as a Peer Mentor and Community Circle, and as a community celebrating the successes we have experienced in our previous weeks together."

- **6.** Activities: Possible activities to celebrate success within and completion of an entire cycle of PowerUp GOGI Meetings are:
- <u>Share:</u> Members share their favorite Tool and why it is their favorite Tool.
- Recite: Each member recites Tools from memory and a prize is offered to the individual with the most Tools memorized.
- <u>Discuss:</u> Members discuss Tools and cite examples of how they worked when applied.
- <u>Ask:</u> Each member takes a turn asking other members a question about a specific Tool.
- Acknowledge: One at a time, each member stands in the circle and the group members tell them how they have seen that person grow.

Write: The group writes thank you letters to the organization, institution, or individual responsible for providing PowerUp GOGI as an opportunity.

<u>Goals:</u> The group permits each member to state their goals for the future.

Other: Make up your own way to acknowledge the progress of your group.

7. The GOGI Pledge of Service (Read Aloud)

"All Students of GOGI unite with our GOGI Pledge of Service. This pledge defines our purpose and is repeated at the end of every PowerUp GOGI Meeting. Remaining in your Circle Groups, each group will rotate leading the pledge for the larger group if there are multiple Circle Groups in the same room. As we close this PowerUp GOGI Meeting, we unite as a community with our pledge to be of service. Please repeat after me:

GOGI Pledge of Service

May our commitment (repeat)
To the study of GOGI (repeat)
Grant us the joy (repeat)
Of giving and receiving (repeat)
So that our inner freedom (repeat)
May be of maximum service (repeat)
To those we love (repeat)
And infinite others (repeat)

8. Tidy Up Time (Volunteer to Read Aloud)

"Thank you for participating in this week's PowerUp GOGI Meeting. Our next meeting will be held (day/ time/place) and the Tool to be discussed according to the GOGI Calendar will be the Tool (refer to calendar). As always, we will leave this space better for our being here."

A Note from the GOGI Founder

GOGI Founder's Message

The PowerUp Solution

The PowerUp Solution

By Coach Taylor GOGI Founder/Volunteer

My journey of "getting out" by "going inward" began twenty years ago. Like most humans, I suffered from disappointment, discouragement, frustration, abandonment, anger, resentment, not feeling heard, and just about every other emotion we humans feel when the world does not show up in a manner we appreciate.

It was through volunteerism at a prison that I learned the concept of getting out of my self-made prison by turning inward for freedom. That is how Getting Out by Going In (GOGI) got its name. Getting out of your own prison requires the simple act of moving beyond the limitations perceived as halting freedom. When we realize that the only way our freedom can be limited is through our own choices, we understand that we were always holding the keys.

During the twenty years of my volunteerism, the GOGI Students helped me create ways to share the GOGI Life Tools. There are dozens of GOGI courses, GOGI books, and GOGI handouts. These document our evolution and track our history. When I glance over one of the first handouts submitted by an individual in some remote prison

facility, I can see how inspired and sincere our first GOGI Students were in the questions presented on these handouts.

When I review our first books, I can see the evolution of the GOGI Students, a group of sincere, helpful people who wanted nothing more than to show up as a solution through their choices. As I flip through the pages, in my mind's eye, I see the faces of the hundreds of thousands of individuals I have met over the past two decades who have taught me that the only freedom that matters is the freedom within.

When I reflect on my own 20-year journey, I am pleased I never gave up. While tempted to walk away more than a million times, there was always something that kept me tethered to helping to create a shortcut to freedom. You see, I believe suffering is a choice. Suffering is the long road to freedom. There is an easier road, one that eliminates much of the suffering we erroneously believe is necessary for the process of learning. By using the GOGI Life Tools every day, I dodge many problems. I still suffer upon occasion, but my suffering is negligible compared to others and instantly eradicated when I step into my role as a guide for the increasing number of GOGI Students.

The GOGI Life Tools invite you to live a life of freedom. What you may find is when you use your

GOGI Life Tools daily, you have more space in your head and your heart for service. You are more helpful when not consumed with your own struggle. Ultimately, this is the secret of the GOGI Life Tools. Once you use them, your problems reduce, and you step up as an example and proof of internal freedom for others who can follow your lead.

GOGI is not about teaching anyone.... but self. Once the self is on the shortcut path to freedom, many individuals are willing to follow. My wish for you is freedom. My gift to you is the GOGI Life Tools that a few hundred thousand suffering individuals, including me, created over the past two decades.

My advice? Take the easy road. Suffering is very much a choice. Internal freedom is a choice available to you, as well.

With Love,

Coach

GOGI Founder/Volunteer